



OFFICIAL VOLLEYBALL RULES 2025-2028

Approved by the 39th FIVB World Congress 2024

Official Volleyball Rules 2025-2028 Published by FIVB in 2025 – www.fivb.com Design, layout and illustrations: © FIVB 2025



OFFICIAL VOLLEYBALL RULES 2025-2028

Approved by the 39th FIVB World Congress 2024

To be implemented in all competitions beginning after 1st January 2025



CONTENTS

G/	AME C	CHARACTERISTICS	7
PA	RT 1:	PHILOSOPHY OF RULES AND REFEREEING	8
PA	RT 2 -	- SECTION 1: GAME	11
C		R 1: FACILITIES AND EQUIPMENT	12
1		ING AREA.	
	1.1	DIMENSIONS	
	1.2	PLAYING SURFACE	
	1.3	LINES ON THE COURT	
	1.4	ZONES AND AREAS	
	1.5	TEMPERATURE	
	1.6	LIGHTING	
2		AND POSTS	
	2.1	HEIGHT OF THE NET	14
	2.2	STRUCTURE	
	2.3	SIDE BANDS	15
	2.4	ANTENNAE	15
	2.5	POSTS	15
	2.6	ADDITIONAL EQUIPMENT	16
3	BALL	S	16
	3.1	STANDARDS	16
	3.2	UNIFORMITY OF BALLS	16
	3.3	BALL RETRIEVAL SYSTEM	16
CF	IAPTE	R 2: PARTICIPANTS	17
4	TEAN	ИS	17
	4.1	TEAM COMPOSITION	17
	4.2	LOCATION OF THE TEAM	

	4.Z	LOCATION OF THE TEAM	18
	4.3	EQUIPMENT	18
	4.4	CHANGE OF EQUIPMENT	19
	4.5	FORBIDDEN OBJECTS	19
5	TEAN	1 LEADERS	. 19
	5.1	CAPTAIN	. 19
	5.2	COACH	20
	5.3	ASSISTANT COACH	21

CH	IAPTE	R 3: PLAYING FORMAT	22
6	TO S	CORE A POINT, TO WIN A SET AND THE MATCH	22
	6.1	TO SCORE A POINT	22
	6.2	TO WIN A SET	22
	6.3	TO WIN THE MATCH	23
	6.4	DEFAULT AND INCOMPLETE TEAM	23
7	STRU	CTURE OF PLAY	23
	7.1	THE TOSS	23
	7.2	OFFICIAL WARM-UP SESSION	23
	7.3	TEAM STARTING LINE-UP	24
	7.4	POSITIONS	25
	7.5	POSITIONAL FAULT	25
	7.6	ROTATION	26
	7.7	ROTATIONAL FAULT	26

CHAPTER 4: PLAYING ACTIONS

8	STATE	es of play	27
	8.1	BALL IN PLAY	27
	8.2	BALL OUT OF PLAY	27
	8.3	BALL "IN"	27
	8.4	BALL "OUT"	27
9	PLAYI	NG THE BALL	. 28
	9.1	TEAM HITS	28
	9.2	CHARACTERISTICS OF THE HIT	28
	9.3	FAULTS IN PLAYING THE BALL	29
10	BALL	AT THE NET	29
	10.1	BALL CROSSING THE NET	29
	10.2	BALL TOUCHING THE NET	30
	10.3	BALL IN THE NET	30
11	PLAYI	ER AT THE NET	30
	11.1	REACHING BEYOND THE NET	30
	11.2	PENETRATION UNDER THE NET	30
	11.3	CONTACT WITH THE NET	31
	11.4	PLAYER'S FAULTS AT THE NET	31
12	SERV	CE	31
	12.1	FIRST SERVICE IN A SET	31
	12.2	SERVICE ORDER	32
	12.3	AUTHORIZATION OF THE SERVICE	32
	12.4	EXECUTION OF THE SERVICE	32



	12.5	SCREENING	32
	12.6	FAULTS MADE DURING THE SERVICE	33
	12.7	SERVING FAULTS AND POSITIONAL FAULTS	33
13	ATTA	СК НІТ	33
	13.1	CHARACTERISTICS OF THE ATTACK HIT	33
	13.2	RESTRICTIONS OF THE ATTACK HIT	33
	13.3	FAULTS OF THE ATTACK HIT	34
14	BLOC	К	34
	14.1	BLOCKING	34
	14.2	BLOCK CONTACT	35
	14.3	BLOCKING WITHIN THE OPPONENT'S SPACE	35
	14.4	BLOCK AND TEAM HITS	35
	14.5	BLOCKING THE SERVICE	35
	14.6	BLOCKING FAULTS	35

CHAPTER 5: INTERRUPTIONS, DELAYS AND INTERVALS

15	INTER	RUPTIONS	36
	15.1	NUMBER OF REGULAR GAME INTERRUPTIONS	36
	15.2	SEQUENCE OF REGULAR GAME INTERRUPTIONS	36
	15.3	REQUEST FOR REGULAR GAME INTERRUPTIONS	36
	15.4	TIME-OUTS	37
	15.5	SUBSTITUTION	37
	15.6	LIMITATION OF SUBSTITUTIONS	37
	15.7	EXCEPTIONAL SUBSTITUTION	37
	15.8	SUBSTITUTION FOR EXPULSION OR DISQUALIFICATION	38
	15.9	ILLEGAL SUBSTITUTION	38
	15.10	SUBSTITUTION PROCEDURE	38
	15.11	IMPROPER REQUESTS	39
16	GAM	E DELAYS	39
		TYPES OF DELAYS	
	16.2	DELAY SANCTIONS	39
17	EXCE	PTIONAL GAME INTERRUPTIONS	. 40
	17.1	INJURY/ ILLNESS	40
		EXTERNAL INTERFERENCE	
	17.3	PROLONGED INTERRUPTIONS	40
18	INTER	VALS AND CHANGE OF COURTS	41
	18.1	INTERVALS	41
	18.2	CHANGE OF COURTS	41

CHAPTER 6: THE LIBERO PLAYER

19	THE L	IBERO PLAYER	.42
	19.1	DESIGNATION OF THE LIBERO	.42
	19.2	EQUIPMENT	.42
	19.3	ACTIONS INVOLVING THE LIBERO	.42
	19.4	RE-DESIGNATION OF A NEW LIBERO	.44
	19.5	SUMMARY	.45

CHAPTER 7: PARTICIPANTS' CONDUCT

20	REQU	IREMENTS OF CONDUCT	46
	20.1	SPORTSMANLIKE CONDUCT	46
	20.2	FAIR PLAY	46
21	MISC	ONDUCT AND ITS SANCTIONS	46
	21.1	MINOR MISCONDUCT	46
	21.2	MISCONDUCT LEADING TO SANCTIONS	.47
	21.3	SANCTION SCALE	.47
	21.4	APPLICATION OF MISCONDUCT SANCTIONS	48
	21.5	MISCONDUCT BEFORE AND BETWEEN SETS	.48
	21.6	SUMMARY OF MISCONDUCT AND CARDS USED	.48

PART 2 - SECTION 2: THE REFEREES, THEIR RESPONSIBILITIES AND OFFICIAL HAND SIGNALS 49

CH	APTE	R 8: REFEREES	50
22	REFEF	REEING TEAM AND PROCEDURES	50
	22.1	COMPOSITION	50
	22.2	PROCEDURES	.50
23	1 st RE	FEREE	51
	23.1	LOCATION	51
	23.2	AUTHORITY	51
	23.3	RESPONSIBILITIES	52
24	2 nd RE	FEREE	53
	24.1	LOCATION	.53
	24.2	AUTHORITY	53
	24.3	RESPONSIBILITIES	54
25	CHAL	LENGE REFEREE	54
	25.1	LOCATION	54
	25.2	RESPONSIBILITIES	.54

46



26	RESE	RVE REFEREE	.55
	26.1	LOCATION	.55
	26.2	RESPONSIBILITIES	55
27	SCOR	ER	.56
	27.1	LOCATION	.56
	27.2	RESPONSIBILITIES	56
28	ASSIS	TANT SCORER	57
	28.1	LOCATION	.57
	28.2	RESPONSIBILITIES	57
29	LINE	IUDGES	.58
	29.1	LOCATION	.58
	29.2	RESPONSIBILITIES	.58
30	OFFIC	IAL SIGNALS	59
	30.1	REFEREES' HAND SIGNALS	59
	30.2	LINE JUDGES' FLAG SIGNALS	59

PART 2 - SECTION 3: DIAGRAMS

D1a	COMPETITION/CONTROL AREA	62
D1b	THE PLAYING AREA	63
D2	THE PLAYING COURT	64
D3	DESIGN OF THE NET	65
D4	POSITION OF PLAYERS	66
D5a	BALL CROSSING THE VERTICAL PLANE OF THE NET TO THE OPPONENT COURT	67
D5b	BALL CROSSING THE VERTICAL PLANE TO THE OPPONENT FREE ZONE	68
D6	COLLECTIVE SCREEN	69
D7	COMPLETED BLOCK	69
D8	BACK ROW PLAYER'S ATTACK	70
D9	WARNINGS AND SANCTIONS SCALES AND THEIR CONSEQUENCES	71
D9a	MISCONDUCT WARNINGS AND SANCTIONS	71
D9b	DELAY WARNINGS AND SANCTIONS	71
D10	LOCATION OF THE REFEREEING TEAM AND THEIR ASSISTANTS	72
D11	REFEREES' OFFICIAL HAND SIGNALS	73-79
D12	LINE JUDGES' OFFICIAL FLAG SIGNALS	80-81

61

PART 3: DEFINITIONS	82
INDEX	85

GAME CHARACTERISTICS

Volleyball is a sport played by two teams on a playing court divided by a net. There are different versions available for specific circumstances in order to offer the versatility of the game to everyone.

The object of the game is to send the ball over the net in order to ground it on the opponent's court, and to prevent the same effort by the opponent. The team has three hits for returning the ball (in addition to the block contact).

The ball is put in play with a service: hit by the server over the net to the opponents. The rally continues until the ball is grounded on the playing court, goes "out" or a team fails to return it properly.

When the receiving team wins a rally, it gains a point and the right to serve, and its players rotate one position clockwise.

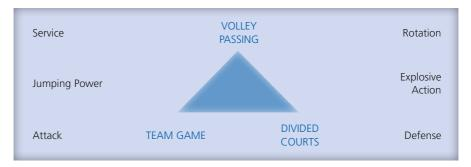
In Volleyball, the team winning a rally scores a point (Rally Point System).

PART 1 PHILOSOPHY OF RULES AND REFEREEING

PART 1: PHILOSOPHY OF RULES AND REFEREEING

INTRODUCTION

By every measure, Volleyball is one of the world's top sports – it has more affiliated federations, larger TV viewing figures, larger followers at social media, greater numbers of registered and recreational players, than almost any other sport, and an image which is dynamic, clean and colorful, combining highly competitive sport and high-level show.



William Morgan, the game's creator, would still recognize it because Volleyball has retained certain distinctive and essential elements over the years. Some of these it shares with other net/ball/ racquet games: – Service – Rotation (taking turns to serve) – Attack – Defense – players able to play at the net and in the back of the court. But the sport has moved on. It is explosive, it is spectacular, it is fast and free flowing, it has athletic players doing sensational things on court in crowed venues.

Additionally, Volleyball is unique amongst net games in insisting that the ball is in constant flight – a flying ball – and by allowing each team a degree of internal passing before the ball must be returned to the opponents, creating a kind sharing of the ball to produce equal opportunities for scoring points.

In recent years the FIVB has made great strides in adapting the game to a modern audience, liberalising the criteria for ball handling, introducing up to two specialist defensive "Libero" players, introducing the technology with the Video Challenge System providing fairness to the effort of the athletes and encouraging policies which promote flowing play to entertain the public, both at venue and on the screen.

THE RULES TEXT

This text is aimed at a broad Volleyball public – players, coaches, referees, spectators, commentators, and others – because an understanding of the rules allows better play and personal satisfaction – coaches can create better team structure and tactics, giving players full rein to display their skills, and an understanding of the relationship between written rules and actual actions on the court allows officials to make better decisions.

Volleyball is both recreational and competitive. Recreational sport taps into the human spirit and promotes "fun" and healthy life. Competition allows people to exhibit the best of ability, creativity, freedom of expression and fighting spirit. The rules are designed and structured to allow all of these facets to flourish.



THE REFEREE WITHIN THIS FRAMEWORK

The essence of a good referee lies in the concepts of fairness justice and consistency (being positioned in the middle of both playing courts is a symbol of balance). Together these allow the players to trust the referee's actions. However, the referee must be a facilitator rather than a controller, an orchestra director rather than a dictator, an efficient promoter rather than an "efficient" punisher.

By understanding the reason why a rule has been written and by being clear about its purpose within the framework of the "show", the referee becomes a big part of the overall successful production, while remaining largely in the background and intervening only when necessary. We can say that a good referee will use the rules to make the competition a fulfilling experience for all concerned.

To those who have read thus far, view the rules which follow as the current state of development of a great game, but keep in mind why these preceding few paragraphs may be of equal importance to you in your own position within the sport.

Get involved ! Keep the ball flying ! Understand the game !



CHAPTER 1 FACILITIES AND EQUIPMENT

1 PLAYING AREA

The playing area includes the playing court and the free zone. It shall be rectangular and symmetrical.

1.1 DIMENSIONS

The playing court is a rectangle measuring $18 \times 9 \text{ m}$, surrounded by a free zone which is a minimum of 3 m wide on all sides.

The free playing space is the space above the playing area which is free from any obstructions. The free playing space shall measure a minimum of 7 m in height from the playing surface.

For FIVB, World and Official Competitions, the free zone shall measure of 5 m from the side lines and 6.5 m from the end lines. The free playing space shall measure a minimum of 12.5 m in height from the playing surface.

1.2 PLAYING SURFACE

1.2.1 The surface must be flat, horizontal and uniform. It must not present any danger of injury to the players. It is forbidden to play on rough or slippery surfaces.

> For FIVB, World and Official Competitions, only a wooden or synthetic surface is allowed. Any surface must be previously approved by the FIVB.

1.2.2 On indoor courts the surface of the playing court must be of a light colour.

For FIVB, World and Official Competitions, white colours are required for the lines. Other colours, different from each other, are required for the playing court and the free zone. The playing court may be of different colours differentiating the front zone and the back zone.

1.2.3 On outdoor courts a slope of 5 mm per metre is allowed for drainage. 1.3 Court lines made of solid materials are forbidden.

See Rules

1.1. D1a. D1b

D2

1.3	LINES ON THE COURT	D2
1.3.1	All lines are <mark>5 cm wide</mark> . They must be of a light colour which is different from the colour of the floor and from any other lines.	1.2.2
1.3.2	Boundary lines	
	Two side lines and two end lines mark the playing court. Both side lines and end lines are drawn inside the dimensions of the playing court.	1.1
1.3.3	Centre line	
	The axis of the centre line divides the playing court into two equal courts measuring 9×9 m each; however the entire width of the line is considered to belong to both courts equally. This line extends beneath the net from side line to side line.	D2
1.3.4	Attack line	
	On each court, an attack line, whose rear edge is drawn 3 m back from the axis of the centre line, marks the front zone.	1.3.3, 1.4.1
	For FIVB, World and Official Competitions, the attack line is extended by the addition of broken lines from the side lines, with five 15 cm short lines 5 cm wide, drawn 20 cm from each other to a total length of 1.75 m.	D2
1.4	ZONES AND AREAS	D1b, D2
1.4.1	Front zone	19.3.1.4, 23.3.2.3e, D2
	On each court the front zone is limited by the axis of the centre line and the rear edge of the attack line.	1.3.3, 1.3.4, 19.3.1.4, 23.3.2.3e
	The front zone is considered to extend beyond the side lines to the end of the free zone.	1.1, 1.3.2
1.4.2		
	Service zone	
	Service zone The service zone is a 9 m wide area behind each end line.	
		1.3.2, 12, D1b



1.4.3 Substitution zone

The substitution zone is limited by the extension of both attack lines up 1.3.4, 15.10.1, to the scorer's table. D1b

1.4.4 Libero Replacement zone

The Libero Replacement zone is part of the free zone on the side of the team benches, limited by the extension of the attack line up to the end line.

1.4.5 Warm-up area

For FIVB, World and Official Competitions, the warm-up areas, sized approximately 3 x 3 m, are located in both of the benchside corners, outside the free zone, where they will not obstruct the view of spectators, or alternatively behind the team bench, where the tribune starts above 2.5 m from the court surface.

1.5 TEMPERATURE

The minimum temperature shall not be below 10° C (50° F).

For FIVB, World and Official Competitions, the maximum temperature shall be determined by the FIVB Technical Delegate of the match.

1.6 LIGHTING

Lighting should be no less than 300 lux.

For FIVB, World and Official Competitions, the lighting on the playing area should be not less than 2000 lux measured at 1 m above the surface of the playing area.

2 NET AND POSTS

2.1 HEIGHT OF THE NET

- 2.1.1 Placed vertically over the centre line there is a net whose top is set at the height of 2.43 m for men and 2.24 m for women.
- 2.1.2 Its height is measured from the centre of the playing court. The net 1.1, 1.3.2, height (over the two side lines) must be exactly the same and must not exceed the official height by more than 2 cm.
- D3

1

2.2 STRUCTURE

The net is 1 m wide $(\pm 3 \text{ cm})$ and 9.50 to 10 m long (with 25 to 50 cm p) on each side of the side bands), made of 10 cm square black mesh.

For FIVB, World and Official Competitions, in conjunction with specific competition regulations, the mesh may be modified to facilitate advertising according to marketing agreements.

At its top a horizontal band, 7 cm wide, made of two-fold white canvas, is sewn along its full length. Each extreme end of the band has a hole, through which passes a cord, fastening the band to the posts for keeping its top taut.

Within the band, a flexible cable fastens the net to the posts and keeps its top taut.

At the bottom of the net there is another horizontal band, 5cm wide, similar to the top band, through which is threaded a rope. This rope fastens the net to the posts and keeps its lower part taut.

2.3 SIDE BANDS

Two white bands are fastened vertically to the net and placed directly above each side line.

They are 5 cm wide and 1 m long and are considered as part of the net.

2.4 ANTENNAE

An antenna is a flexible rod, 1.80 m long and 10 mm in diameter, made of fiberglass or similar material.

An antenna is fastened at the outer edge of each side band. The antennae are placed on opposite sides of the net.

The top 80 cm of each antenna extends above the net and is marked with 10 cm stripes of contrasting colour, preferably red and white.

The antennae are considered as part of the net and laterally delimit the 10.1.1, D3, crossing space. D5a, D5b

2.5 POSTS

2.5.1 The posts supporting the net are placed at a distance of 0.50-1.00 m p3 outside the side lines. They are 2.55 m high and preferably adjustable.

For all FIVB, World and Official Competitions, the posts supporting the net are placed at a distance of 1 m outside the side lines and must be padded.

2.5.2 The posts are rounded and smooth, fixed to the ground without wires. There shall be no dangerous or obstructing devices.



2.6 ADDITIONAL EQUIPMENT

All additional equipment is determined by FIVB regulations.

3 BALLS

3.1 STANDARDS

The ball shall be spherical, made of a flexible leather or synthetic leather case with a bladder inside, made of rubber or a similar material.

Its colour may be a uniform light colour or a combination of colours.

Synthetic leather material and colour combinations of balls used in international official competitions should comply with FIVB standards.

Its circumference is 65-67 cm and its weight is 260-280 g.

Its inside pressure shall be 0.30 to 0.325 kg/cm² (4.26 to 4.61 psi) (294.3 to 318.82 mbar or hPa).

3.2 UNIFORMITY OF BALLS

All balls used in a match must have the same standards regarding 3.1 circumference, weight, pressure, type, colour, etc.

FIVB, World and Official Competitions, as well as National or League Championships, must be played with FIVB approved balls, unless by agreement of FIVB.

3.3 BALL RETRIEVAL SYSTEM

For FIVB, World and Official Competitions, five balls shall be used. In this case, six ball retrievers are stationed, one at each corner of the free zone and one behind each referee.



CHAPTER 2 PARTICIPANTS

		See Rules
4	TEAMS	
4.1	TEAM COMPOSITION	
4.1.1	For the match, a team may consist of up to 12 players, plus	5.2, 5.3
	 Coaching Staff: one coach, a maximum of two assistant coaches, Medical Staff: one team therapist and one medical doctor. 	
	Only those listed on the score sheet may normally enter the Competition/ Control Area and take part in the official warm up and in the match.	
	For FIVB, World and Official competitions for Seniors:	
	Up to 14 players may be recorded on the score sheet and play in a match.	
	The maximum five staff members on the bench (including the coach) are chosen by the coach him/herself but must be listed on the score sheet, and be registered on the O-2(bis).	
	The team Manager and/or team Journalist may not sit on or behind the bench in the Control Area.	
	Any Medical doctor or team therapist used in FIVB, World and Official Competitions must be part of the official Delegation and accredited beforehand by the FIVB. However, for FIVB, World and Official Competitions for Seniors, if they are not included as members on the team bench, they must sit against the delimitation fence, inside the Competition-Control Area or sit in a special place indicated in the Specific Competition Handbook and may only intervene if invited by the referees to deal with an emergency to the players. The team therapist (even if not on the bench) may assist with the warm up until the start of the official net warm up session.	D1a 7.2.1
	The Official Regulations for each event will be found in the Specific Competition Handbook.	
4.1.2	One of the players is the team captain, who shall be indicated on the score sheet.	5.1



4.1.3	Only the players recorded on the score sheet may enter the court and play in the match. Once the coach and the team captain have signed the score sheet, (team list for electronic score sheet) the recorded players cannot be changed.	1, 4.1.1, 5.1.1, 5.2.2
4.2	LOCATION OF THE TEAM	
4.2.1	The players not in play should either sit on their team bench or be in their warm-up area. The coach and other team members sit on the bench, but may temporarily leave it.	1.4.5, 5.2.3, 7.3.3
	The benches for the teams are located beside the scorer's table, outside the free zone.	D1a, D1b
4.2.2	Only the team composition members are permitted to enter the playing area, to sit on the bench during the match and to participate in the official warm-up session.	4.1.1, 7.2
4.2.3	Players not in play may warm-up without balls as follows:	
4.2.3.1	during play: in the warm-up areas;	1.4.5, D1a, D1b
4.2.3.2	during time-outs: in the free zone behind their court.	1.3.3, 15.4
4.2.4	During set intervals, players may warm-up using balls within their own free zone.	18.1
4.3	EQUIPMENT	
4.3	EQUIPMENT A player's equipment consists of a jersey, shorts, socks (the uniform) and sport shoes.	
4.3 4.3.1	A player's equipment consists of a jersey, shorts, socks (the uniform)	4.1, 19.2
	A player's equipment consists of a jersey, shorts, socks (the uniform) and sport shoes. The colour and the design for the jerseys, shorts and socks must be uniform for the team <i>(except for the Libero)</i> . The uniforms must be	4.1, 19.2
4.3.1	A player's equipment consists of a jersey, shorts, socks (the uniform) and sport shoes. The colour and the design for the jerseys, shorts and socks must be uniform for the team <i>(except for the Libero)</i> . The uniforms must be clean. The shoes must be light and pliable with rubber or composite soles	4.1, 19.2 4.3.3.2
4.3.1 4.3.2	A player's equipment consists of a jersey, shorts, socks (the uniform) and sport shoes. The colour and the design for the jerseys, shorts and socks must be uniform for the team <i>(except for the Libero)</i> . The uniforms must be clean. The shoes must be light and pliable with rubber or composite soles without heels.	
4.3.1 4.3.2	A player's equipment consists of a jersey, shorts, socks (the uniform) and sport shoes. The colour and the design for the jerseys, shorts and socks must be uniform for the team (except for the Libero). The uniforms must be clean. The shoes must be light and pliable with rubber or composite soles without heels. Players' jerseys must be numbered from 1 to 20. In FIVB, World and Official Competitions for Seniors, where	
4.3.14.3.24.3.34.3.3.1	A player's equipment consists of a jersey, shorts, socks (the uniform) and sport shoes. The colour and the design for the jerseys, shorts and socks must be uniform for the team <i>(except for the Libero)</i> . The uniforms must be clean. The shoes must be light and pliable with rubber or composite soles without heels. Players' jerseys must be numbered from 1 to 20. In FIVB, World and Official Competitions for Seniors, where larger playing squads are used, numbers may be extended. The number must be placed on the jersey at the centre of the front and of the back. The colour and brightness of the numbers must contrast	

4.3.5 It is forbidden to wear uniforms of a colour different from that of the other players (*except for the Liberos*), and/or without official numbers.

4.4 CHANGE OF EQUIPMENT

The 1st referee may authorize one or more players:

- 4.4.1 to play barefoot;
- 4.4.2 to change wet or damaged uniforms between sets or after substitution, provided that the colour, design and number of the new uniform(s) are the same;4.3, 15.5
- 4.4.3 to play in training suits in cold weather, provided that they are of the same colour and design for the whole team *(except for the Liberos)* and numbered according to Rule 4.3.3.

4.5 FORBIDDEN OBJECTS

- 4.5.1 It is forbidden to wear objects which may cause injury or give an artificial advantage to the player.
- 4.5.2 Players may wear glasses or lenses at their own risk.
- 4.5.3 Compression pads (padded injury protection devices) may be worn for protection or support.

For FIVB, World and Official competitions for Seniors, these devices must be of the same colour as the corresponding part of the uniform. Black, white or neutral colours may be also used provided that all using players wear the same colour.

5 TEAM LEADERS

Both the team captain and the coach are responsible for the conduct 20 and discipline of their team members.

The Liberos can be either team or game captain.

5.1 CAPTAIN

- 5.1.1 PRIOR TO THE MATCH, the team captain represents his/her team in the toss, then signs the score sheet. 7.1, 25.2.1.1
- 5.1.2 DURING THE MATCH and while on the court, the team captain is the game captain. When the team captain is not on the court, the coach or the team captain must assign another player on the court, to assume the role of game captain. This game captain maintains his/her responsibilities until he/she is substituted, or the team captain returns to play, or the set ends.

23



When the ball is out of play, only the game captain is authorized to 8.2 speak to the referees:

5.1.2.1 to ask for an explanation on the application or interpretation of the 23.2.4 Rules, and also to submit the requests or questions of his/her teammates. If the game captain does not agree with the explanation of the 1st referee, he/she may choose to protest against such decision and immediately indicates to the 1st referee that he/she reserves the right to record an official protest on the score sheet at the end of the match;

5.1.2.2	to ask authorization:	

	a) to change all or part of the equipment,	4.3, 4.4.2
	b) to verify the positions of the teams,	7.4, 7.6
	c) to check the floor, the net, the ball, etc.;	1.2, 2, 3
5.1.2.3	in the absence of the coach unless the team has an assistant coach who has overtaken the coach's functions to request time-outs and substitutions.	5.2, 5.3, 15.3.1, 15.4.1, 15.5.2
5.1.3	AT THE END OF THE MATCH, the team captain:	6.3
5.1.3.1	thanks the referees and signs the score sheet to ratify the result;	25.2.3.3
5.1.3.2	may, when it has been notified in due time to the 1 st referee, confirm and record on the score sheet an official protest regarding the referee's	5.1.2.1, 25.2.3.2

application or interpretation of the rules.

5.2.1	Throughout the match, the coach conducts the play of his/her team from outside the playing court. He/she selects the starting line-ups, the substitutes, and takes time-outs. In these functions his/her contacting official is the 2 nd referee.	1.1, 7.3.2, 15.4.1, 15.5.2
5.2.2	PRIOR TO THE MATCH, the coach records or checks the names and numbers of his/her players on the score sheet team roster, and then signs it.	4.1, 19.1.3, 25.2.1.1
5.2.3	DURING THE MATCH, the coach:	
5.2.3.1	prior to each set, gives the 2 nd referee or the scorer the line-up sheet(s) duly filled in and signed; If Tablet apps are used, the electronic transmission of the line-up is automatically deemed to be official.	7.3.2, 7.4, 7.6
5.2.3.2	sits on the team bench nearest to the scorer, but may leave it;	4.2
5.2.3.3	requests time-outs and substitutions;	15.4, 15.5

5.2.3.4 may, as well as other team members, give instructions to the players on the court. The coach may give these instructions while standing or walking within the free zone in front of his/her team's bench from the extension of the attack line up to the warm-up area, if situated in the corner of the Competition Control Area, without disturbing or delaying the match. Should the warm up area be situated behind the team bench, then the coach may move from the extension of the attack line up to the end of his/ her team's court, but without obstructing the view of the line judges.

5.3 ASSISTANT COACH

- 5.3.1 The assistant coach sits on the team bench, but has no right to intervene 4.2.1 in the match.
- 5.3.2 Should the coach have to leave his/her team for any reason including sanction, but excluding entering the court as a player, an assistant coach may assume the coach's functions for the duration of the absence, once confirmed to the referee by the game captain.



1.3.4, 1.4.5, D1a, D1b, D2



CHAPTER 3 PLAYING FORMAT

		See Rules
6	TO SCORE A POINT, TO WIN A SET AND THE MATCH	
6.1	TO SCORE A POINT	
6.1.1	Point	
	A team scores a point:	
6.1.1.1	by successfully landing the ball on the opponent's court;	8.3
6.1.1.2	when the opponent team commits a fault;	6.1.2
6.1.1.3	when the opponent team receives a penalty.	16.2.3, 21.3.1
6.1.2	Fault	
	A team commits a fault by making a playing action contrary to the rules (or by violating them in some other way). The referees judge the faults and determine the consequences according to the rules:	
6.1.2.1	if two or more faults are committed successively, only the first one is counted;	
6.1.2.2	if two or more faults are committed by opponents simultaneously, a DOUBLE FAULT is called and the rally is replayed.	D11 (23)
6.1.3	Rally and completed rally	
	A rally is the sequence of playing actions from the moment of the service hit by the server until the ball is out of play. A completed rally is the sequence of playing actions which results in the award of a point.	8.1, 8.2, 12.2.2.1, 15.2.3, 15.11.1.3, 19.3.2.1, 19.3.2.9
	This includes: – the award of a penalty – loss of service for service hit made after the time-limit.	21.3.1 12.4.4
6.1.3.1	If the serving team wins a rally, it scores a point and continues to serve.	
6.1.3.2	If the receiving team wins a rally, it scores a point and it must serve next.	
6.2	TO WIN A SET	D11 (9)
	A set (except the deciding 5 th set) is won by the team which first scores 25 points with a minimum lead of two points. In the case of a 24-24 tie, play is continued until a two-point lead is achieved (26-24; 27-25; etc.).	6.3.2

6.3	TO WIN THE MATCH	D11 (9)
6.3.1	The match is won by the team that wins three sets.	6.2
6.3.2	In the case of a 2-2 tie, the deciding 5 th set is played to 15 points with a minimum lead of 2 points.	7.1
6.4	DEFAULT AND INCOMPLETE TEAM	
6.4.1	If a team refuses to play after being summoned to do so, it is declared in default and forfeits the match with the result 0-3 for the match and 0-25 for each set.	6.2, 6.3
6.4.2	A team that, without justifiable reason, does not appear on the playing court on time is declared in default with the same result as in Rule 6.4.1.	
6.4.3	A team that is declared INCOMPLETE for the set or for the match, loses the set or the match. The opponent team is given the points, or the points and the sets, needed to win the set or the match. The incomplete team keeps its points and sets.	6.2, 6.3, 7.3.1
7	STRUCTURE OF PLAY	
7.1	THE TOSS	
	Before the match, the 1 st referee carries out a toss to decide upon the first service and the sides of the court in the first set.	12.1.1
	If a deciding set is to be played, a new toss will be carried out.	6.3.2
7.1.1	The toss is taken in the presence of the two team captains.	5.1
7.1.2	The winner of the toss chooses:	
	EITHER	
7.1.2.1	the right to serve or to receive the service,	12.1.1
	the light to serve of to receive the service,	12.1.1
	OR	12.1.1
7.1.2.2	-	12.1.1
7.1.2.2	OR	12.1.1
7.1.2.2	OR the side of the court.	12.1.1

For FIVB, World and Official competitions, teams will be entitled to a 10 minute warm up period together at the net.



7.2.2	If either captain requests separate (consecutive) official warm-ups at the net, the teams are allowed 3 minutes each or 5 minutes each.	7.2.1
7.2.3	In the case of consecutive official warm-ups, the team that has the first service takes the first turn at the net.	7.1.2.1, 7.2.2
	For FIVB, World and Official Competitions, all players must wear playing uniform for the complete Protocol and warm up.	
7.3	TEAM STARTING LINE-UP	
7.3.1	There must always be six players per team in play.	6.4.3
	The team's starting line-up indicates the rotational order of the players on the court. This order must be maintained throughout the set.	7.6
7.3.2	Before the start of each set, the coach has to present the starting line-up of his/her team on a line-up sheet or via the electronic device, if used. The sheet is submitted, duly filled in and signed, to the 2^{nd} referee or the scorer – or electronically sent directly to the e-scorer.	5.2.3.1, 24.3.1, 25.2.1.2
7.3.3	The players who are not in the starting line-up of a set are the substitutes for that set (except the Liberos).	7.3.2, 15.5
7.3.4	Once the line-up sheet has been delivered to the 2 nd referee or scorer, no change in the line-up may be authorized without a regular substitution.	15.2.2, 15.5, D11 (5)
7.3.5	Discrepancies between players' position on court and on the line-up sheet are dealt with as follows:	24.3.1
7.3.5.1	when such a discrepancy is discovered before the start of the set, players' positions must be rectified according to those on the line-up sheet – there will be no sanction;	7.3.2
7.3.5.2	when, before the start of the set, any player on court is found not to be registered on the line-up sheet of that set, this player must be changed to conform to the line-up sheet – there will be no sanction;	7.3.2
7.3.5.3	however, if the coach wishes to keep such non-recorded player(s) on the court, he/she has to request regular substitution(s), by use of the corresponding hand signal, which will then be recorded on the score sheet.	15.2.2, D11 (5)
	If a discrepancy between players' positions and the line-up sheet is discovered later, the team at fault must revert to the correct positions. The opponent's points remain valid and in addition they receive a point and the next service. All points scored by the team at fault from the exact moment of the fault up to the discovery of the fault are cancelled.	
7.3.5.4	Where a player is found to be on court but he/she is not registered on the team roster, the opponent's points remain valid, and in addition they gain a point and service. The team at fault will lose all points and/ or sets (0:25, if necessary) gained from the moment the non- registered player entered the court, and will have to submit a revised line-up sheet and send a new registered player into the court, in the position of the non-registered player.	6.1.2, 7.3.2

7.4	POSITIONS	D4
	At the moment the ball is hit by the server, each team must be positioned within its own court (except the server). The players of the receiving team must be in the rotational order at the service hit.	7.6.1, 8.1, 12.4
	The players of the serving team, however, are free to occupy any position at the service hit.	
7.4.1	The positions of the players are numbered as follows:	
7.4.1.1	the three players along the net are front-row players and occupy positions 4 (front-left), 3 (front-centre) and 2 (front-right);	
7.4.1.2	the other three are back-row players occupying positions 5 (back-left), 6 (back-centre) and 1 (back-right).	
7.4.2	Relative positions between players:	
7.4.2.1	each back-row player must be positioned further back from the centre line than the corresponding front-row player;	
7.4.2.2	the front-row players and the back-row players, respectively, must be positioned laterally in the order indicated in Rule 7.4.1.	
7.4.3	The positions of players are determined and controlled according to the positions of their feet contacting the ground (the last contact with the floor fixes the player's position), as follows:	D4
7 <mark>.4.3.1</mark>	each back-row player must be level with or have at least a part of one foot further from the centre line than the front foot of the corresponding front-row player;	1.3.3, 7.4.2.1, 7.4.3
7.4.3.2	each right (left) side player must be level with or have at least a part of one foot closer to the right (left) sideline than the foot further from the right (left) side line of the other players in that row.	1.3.2, 7.4.1.2, 7.4.2.2, 7.4.3
7.4.4	After the service hit, the players of both teams may move around and occupy any position on their court and the free zone.	
7.5	POSITIONAL FAULT	D4, D11 (13)
7.5.1	The team commits a positional fault, if any player is not in his/her correct position at the moment the ball is hit by the server. When a player is on court through illegal substitution, and play restarts, this is counted as a positional fault with the consequences of an illegal substitution.	7.3, 7.4, 15.9
7.5.2	If the server commits a serving fault at the moment of the service hit, the server's fault is counted before a positional fault.	12.4, 12.7.1
7.5.3	If the service becomes faulty after the service hit, it is the positional fault that will be counted.	12.7.2



7.5.4	A positional fault leads to the following consequences:	
7.5.4.1	the team is sanctioned with a point and service to the opponent;	6.1.3
7.5.4.2	players' positions must be rectified.	7.3, 7.4
7.6	ROTATION	
7.6.1	The rotational order is determined by the team's starting line-up and controlled with the service order and players' positions throughout the set.	7.3.1, 7.4.1, 12.2
7.6.2	When the receiving team has gained the right to serve, its players rotate one position clock-wise: the player in position 2 rotates to position 1 to serve, the player in position 1 rotates to position 6, etc.	12.2.2.2
7.7	ROTATIONAL FAULT	D11 (13)
7.7.1	A rotational fault is committed when the SERVICE is not made according to the rotational order. It leads to the following consequences in order:	7.6.1, 12
7.7.1.1	the scorer stops play by the buzzer; the opponent gains a point and next service;	6.1.3
	If the rotational fault is determined only after the completion of the rally which started with a rotational fault, only a single point is awarded to the opponent, regardless of the result of the rally played.	
7.7.1.2	the rotational order of the faulty team must be rectified;	7.6.1
7.7.2	Additionally, the scorer should determine the exact moment when the fault was committed, and all points scored subsequently by the team at fault must be cancelled. The opponent's points remain valid.	25.2.2.2
	If that moment cannot be determined, no point(s) cancellation takes place, and a point and service to the opponent is the only sanction.	6.1.3



CHAPTER 4 PLAYING ACTIONS

		See Rules
8	STATES OF PLAY	
8.1	BALL IN PLAY	
	The ball is in play from the moment of the hit of the service authorized by the 1^{st} referee.	12, 12.3
8.2	BALL OUT OF PLAY	
	The ball is out of play at the moment of the fault which is whistled by one of the referees; in the absence of a fault, at the moment of the whistle.	
8.3	BALL "IN"	D11 (14),
		D12 (1)
	The ball is "in" if at any moment of its contact with the floor, some part of the ball touches the court, including the boundary lines.	1.1, 1.3.2
8.4	BALL "OUT"	
	The ball is "out" when:	
8.4.1	all parts of the ball which contact the floor are completely outside the boundary lines;	1.3.2, D11 (15), D12 (2)
8.4.2	it touches an object outside the court, the ceiling or a person out of play;	D11 (15), D12 (4)
8.4.3	it touches the antennae, ropes, posts or the net itself outside the side bands;	2.3, D3, D5a, D11 (15), D12 (4)
8.4.4	it crosses the vertical plane of the net either partially or totally outside the crossing space, except in the case of Rule 10.1.2;	2.3, D5a, D5b, D11 (15), D12 (4)
8.4.5	it crosses completely the lower space under the net.	23.3.2.3f, D5a, D11 (22)



9 PLAYING THE BALL

Each team must play within its own playing area and space (except Rule 10.1.2). The ball may, however, be retrieved from beyond its own free zone and over the scoring table in its complete extension.

9.1 TEAM HITS

A hit is any contact with the ball by a player in play.

The team is entitled to a maximum of three hits (in addition to blocking), for returning the ball. If more are used, the team commits the fault of "FOUR HITS".

9.1.1 CONSECUTIVE CONTACTS

A player may not hit the ball two times consecutively (except Rules 9.2.3, 14.2, 9.2.3, 14.2 and 14.4.2). 14.4.2

9.1.2 SIMULTANEOUS CONTACTS

Two or three players may touch the ball at the same moment.

- 9.1.2.1 When two (or three) team-mates touch the ball simultaneously, it is counted as two (or three) hits (with the exception of blocking). If they reach for the ball, but only one of them touches it, one hit is counted. A collision of players does not constitute a fault.
- 9.1.2.2 When two opponents touch the ball simultaneously over the net and the ball remains in play, the team receiving the ball is entitled to another three hits. If such a ball goes "out", it is the fault of the team on the opposite side.
- 9.1.2.3 If simultaneous hits by two opponents over the net lead to an extended contact with the ball, play continues.
- 9.1.3 ASSISTED HIT

Within the playing area, a player is not permitted to take support from a team-mate or any structure/object in order to hit the ball.

However, a player who is about to commit a fault (touch the net or cross the centre line, etc.) may be stopped or held back by a team-mate.

9.2 CHARACTERISTICS OF THE HIT

- 9.2.1 The ball may touch any part of the body.
- 9.2.2 The ball must not be caught and/or thrown. It can rebound in any 9.3.3, D11 (16) direction.

0 2 2	The ball may touch various parts of the body provided that the contacts	
9.2.3	The ball may touch various parts of the body, provided that the contacts take place simultaneously.	
	Exceptions:	
9.2.3.1	at blocking, consecutive contacts may be made by one or more player(s), provided that the contacts occur during one action;	14.1.1, 14.2
9.2.3.2	at the first hit of the team, the ball may contact various parts of the body consecutively, provided that the contacts occur during one action.	9.1, 14.4
9.3	FAULTS IN PLAYING THE BALL	
9.3.1	FOUR HITS: a team hits the ball four times before returning it.	9.1, D11 (18)
9.3.2	ASSISTED HIT: a player takes support from a team-mate or any structure/ object in order to hit the ball within the playing area.	9.1.3
9.3.3	CATCH: the ball is caught and/or thrown; it does not rebound from the hit.	9.2.2, D11 (16)
9.3.4	DOUBLE CONTACT : a player hits the ball twice in succession or the ball contacts various parts of his/her body in succession.	9.2.3, D11 (17)
10	BALL AT THE NET	
10.1	BALL CROSSING THE NET	
10.1.1	The ball sent to the opponent's court must go over the net within the crossing space. The crossing space is the part of the vertical plane of the net limited as follows:	2.4, 10.2, D5a
	crossing space. The crossing space is the part of the vertical plane of the	2.4, 10.2, D5a 2.2
10.1.1.1	crossing space. The crossing space is the part of the vertical plane of the net limited as follows:	
10.1.1.1 10.1.1.2	crossing space. The crossing space is the part of the vertical plane of the net limited as follows: below, by the top of the net;	2.2
10.1.1.1 10.1.1.2	crossing space. The crossing space is the part of the vertical plane of the net limited as follows: below, by the top of the net; at the sides, by the antennae, and their imaginary extension;	2.2
10.1.1.1 10.1.1.2 10.1.1.3 10.1.2	 crossing space. The crossing space is the part of the vertical plane of the net limited as follows: below, by the top of the net; at the sides, by the antennae, and their imaginary extension; above, by the ceiling. The ball, coming from the first hit of the team, that has crossed the net plane to the opponent's free zone totally or partly through the external 	2.2 2.4
10.1.1.1 10.1.1.2 10.1.1.3 10.1.2 10.1.2	 crossing space. The crossing space is the part of the vertical plane of the net limited as follows: below, by the top of the net; at the sides, by the antennae, and their imaginary extension; above, by the ceiling. The ball, coming from the first hit of the team, that has crossed the net plane to the opponent's free zone totally or partly through the external space, may be played back, within the team hits, provided that: 	2.2 2.4 9.1, D5b



10.1.3 The ball that is heading towards the opponent's court through the lower space is in play until the moment it has completely crossed the vertical D11 (22) plane of the net.

BALL TOUCHING THE NET

While crossing the net, the ball may touch it.

- 10.3.1 A ball driven into the net may be recovered within the limits of the three 9.1 team hits.
- 10.3.2 If the ball rips the mesh of the net or tears it down, the rally is cancelled and replayed.

11 PLAYER AT THE NET

REACHING BEYOND THE NET

- 11.1.1 In blocking, a player may touch the ball beyond the net, provided that 14.1, 14.3 he/she does not interfere with the opponent's play before the latter's attack hit.
- 11.1.2 After an attack hit, a player is permitted to pass his/her hand beyond the net, provided that the contact has been made within his/her own playing space.

PENETRATION UNDER THE NET

- 11.2.1 It is permitted to penetrate into the opponent's space under the net, provided that this does not interfere with the opponent's play.
- 11.2.2 Penetration into the opponent's court, beyond the centre line:
- 11.2.2.1 to touch the opponent's court with a foot (feet) is permitted, provided 1.3.3, D11 (22) that some part of the penetrating foot (feet) remains either in contact with or directly above the centre line and this action does not interfere with the opponent's play;
- 11.2.2.2 to touch the opponent's court with any part of the body above the feet 1.3.3, 11.2.2.1, is permitted provided that it does not interfere with the opponent's play. D11 (22)
- 1123 A player may enter the opponent's court after the ball goes out of play. 8.2
- 11.2.4 Players may penetrate into the opponent's free zone provided that they do not interfere with the opponent's play.

23.3.2.3f, D5a,

10.1.1

1.3.3, 11.2.2.1, D11 (22)

11.3 CONTACT WITH THE NET

11.3.1Contact with the net by a player between the antennae, during the
action of playing the ball, is a fault.11.4.4,
23.3.2.3c,
24.3.2.3, D3

The action of playing the ball includes (among others) take-off, hit (or attempt) and landing safely, ready for a new action.

- 11.3.2 Players may touch the post, ropes, or any other object outside the D3 antennae, including the net itself, provided that it does not interfere with the play (except Rule 9.1.3).
- 11.3.3 When the ball is driven into the net, causing it to touch an opponent, no fault is committed.

11.4 PLAYER'S FAULTS AT THE NET

11.4.1A player touches the ball or an opponent in the opponent's space11.1.1, before or during the opponent's attack hit.11.1.1, before or during the opponent's attack hit.11.4.2A player interferes with the opponent's play while penetrating into the opponent's space under the net.11.2.111.4.3A player's foot (feet) penetrates completely into the opponent's court.11.2.2.2, D11 (22)11.4.4A player interferes with play by (amongst others): - touching the net between the antennae or the antenna itself during his/her action of playing the ball, - using the net between the antennae as a support or stabilizing aid - creating an unfair advantage over the opponent's legitimate attempt to play the ball, - catching/ holding on to the net11.3.1Any player close to the ball as it is played, and who is him/herself trying to play it, is considered in the action of playing the ball, even if no contact is made with it.10However, touching the net outside the antenna is not to be considered a fault (except for Rule 9.1.3.)1.4.2, 8.112SERVICE The service is the act of putting the ball into play, by the back-right player, placed in the service zone.1.4.2, 8.1			
 opponent's space under the net. 11.4.3 A player's foot (feet) penetrates completely into the opponent's court. 11.2.2.2, D11 (22) 11.4.4 A player interferes with play by (amongst others): D11 (19) touching the net between the antennae or the antenna itself during his/her action of playing the ball, using the net between the antennae as a support or stabilizing aid creating an unfair advantage over the opponent by touching the net making actions which hinder an opponent's legitimate attempt to play the ball, catching/ holding on to the net Any player close to the ball as it is played, and who is him/herself trying to play it, is considered in the action of playing the ball, even if no contact is made with it. However, touching the net outside the antenna is not to be considered a fault (except for Rule 9.1.3.) 12 SERVICE The service is the act of putting the ball into play, by the back-right 	11.4.1		
11.4.4 A player interferes with play by (amongst others): D11 (22) 11.4.4 A player interferes with play by (amongst others): D11 (19) - touching the net between the antennae or the antenna itself during his/her action of playing the ball, 11.3.1 - using the net between the antennae as a support or stabilizing aid 11.3.1 - creating an unfair advantage over the opponent by touching the net making actions which hinder an opponent's legitimate attempt to play the ball, - catching/ holding on to the net Any player close to the ball as it is played, and who is him/herself trying to play it, is considered in the action of playing the ball, even if no contact is made with it. However, touching the net outside the antenna is not to be considered a fault (except for Rule 9.1.3.) 1.4.2, 8.1	11.4.2		11.2.1
 touching the net between the antennae or the antenna itself during his/her action of playing the ball, using the net between the antennae as a support or stabilizing aid creating an unfair advantage over the opponent by touching the net making actions which hinder an opponent's legitimate attempt to play the ball, catching/ holding on to the net Any player close to the ball as it is played, and who is him/herself trying to play it, is considered in the action of playing the ball, even if no contact is made with it. However, touching the net outside the antenna is not to be considered a fault (except for Rule 9.1.3.) 12 SERVICE The service is the act of putting the ball into play, by the back-right 1.4.2, 8.1, 	11.4.3	A player's foot (feet) penetrates completely into the opponent's court.	
 his/her action of playing the ball, using the net between the antennae as a support or stabilizing aid creating an unfair advantage over the opponent by touching the net making actions which hinder an opponent's legitimate attempt to play the ball, catching/ holding on to the net Any player close to the ball as it is played, and who is him/herself trying to play it, is considered in the action of playing the ball, even if no contact is made with it. However, touching the net outside the antenna is not to be considered a fault (except for Rule 9.1.3.) 12 SERVICE The service is the act of putting the ball into play, by the back-right 1.4.2, 8.1 	11.4.4	A player interferes with play by (amongst others):	D11 (19)
 creating an unfair advantage over the opponent by touching the net making actions which hinder an opponent's legitimate attempt to play the ball, catching/ holding on to the net Any player close to the ball as it is played, and who is him/herself trying to play it, is considered in the action of playing the ball, even if no contact is made with it. However, touching the net outside the antenna is not to be considered a fault (except for Rule 9.1.3.) 12 SERVICE The service is the act of putting the ball into play, by the back-right 1.4.2, 8.1 			11.3.1
 making actions which hinder an opponent's legitimate attempt to play the ball, catching/ holding on to the net Any player close to the ball as it is played, and who is him/herself trying to play it, is considered in the action of playing the ball, even if no contact is made with it. However, touching the net outside the antenna is not to be considered a fault (except for Rule 9.1.3.) 12 SERVICE The service is the act of putting the ball into play, by the back-right 1.4.2, 8.1, 		- using the net between the antennae as a support or stabilizing aid	
 play the ball, catching/ holding on to the net Any player close to the ball as it is played, and who is him/herself trying to play it, is considered in the action of playing the ball, even if no contact is made with it. However, touching the net outside the antenna is not to be considered a fault (except for Rule 9.1.3.) 12 SERVICE The service is the act of putting the ball into play, by the back-right 1.4.2, 8.1, 		- creating an unfair advantage over the opponent by touching the net	
Any player close to the ball as it is played, and who is him/herself trying to play it, is considered in the action of playing the ball, even if no contact is made with it. However, touching the net outside the antenna is not to be considered a fault (except for Rule 9.1.3.) 12 SERVICE The service is the act of putting the ball into play, by the back-right 1.4.2, 8.1			
to play it, is considered in the action of playing the ball, even if no contact is made with it. However, touching the net outside the antenna is not to be considered a fault (except for Rule 9.1.3.) 12 SERVICE The service is the act of putting the ball into play, by the back-right 1.4.2, 8.1,		- catching/ holding on to the net	
a fault (except for Rule 9.1.3.) 12 SERVICE The service is the act of putting the ball into play, by the back-right 1.4.2, 8.1,		to play it, is considered in the action of playing the ball, even if no	
The service is the act of putting the ball into play, by the back-right 1.4.2, 8.1			
	12	SERVICE	

12.1 FIRST SERVICE IN A SET

12.1.1 The first service of the first set, as well as that of the deciding 5th set is executed by the team determined by the toss. 6.3.2, 7.1



12.1.2 The other sets will be started with the service of the team that did not serve first in the previous set.

12.2 SERVICE ORDER

- 12.2.1 The players must follow the service order recorded on the line-up sheet. 7.3.1, 7.3.2
- 12.2.2 After the first service in a set, the player to serve is determined as follows:
- 12.2.2.1 when the serving team wins the rally, the player (or his/her substitute) 6.1.3, 15.5 who served before, serves again;
- 12.2.2.2 when the receiving team wins the rally, it gains the right to serve and rotates before actually serving. The player who moves from the front-right position to the back-right position will serve.

12.3 AUTHORIZATION OF THE SERVICE

The 1st referee authorizes the service, after having checked that the two 12, D11 (1) teams are ready to play and that the server is in possession of the ball.

D11 (10)

D6, D11 (12)

12.4 EXECUTION OF THE SERVICE

- 12.4.1 The ball shall be hit with one hand or any part of the arm after being tossed or released from the hand(s).
- 12.4.2 Only one toss or release of the ball is allowed. Dribbling or moving the ball in the hands is permitted.
- 12.4.3 At the moment of the service hit or take-off for a jump service, the server must not touch the court (the end line included) or the floor outside the service zone. 14.2, 29.2.1.4, D11 (22), D12 (4)

After the hit, he/she may step or land outside the service zone, or inside the court.

12.4.4 The server must hit the ball within 8 seconds after the 1st referee whistles 12.3, D11 (11) for service.

12.4.5 A service executed before the referee's whistle is cancelled and repeated. 12.3

12.5 SCREENING

- 12.5.1 The players of the serving team must not prevent their opponent, through individual or collective screening, from seeing the service hit and the flight path of the ball.
- 12.5.2 A player or a group of players of the serving team make(s) a screen by waving arms, jumping or moving sideways during the execution of the service, or by standing grouped, in order that both the service hit and the flight path of the ball are hidden until the ball reaches the vertical plane of the net. Should either be visible to the receiving team this is not a screen.

12.5.3	Any player of the serving team is forbidden to raise hands above the head during service, until the ball has passed beyond the net.	12.4, 12.5.2, D6, D11 (12)
	The 1 st referee is permitted to caution (advise) a team through the game captain, if he/she suspects that it is deliberately screening.	
12.6	FAULTS MADE DURING THE SERVICE	
12.6.1	Serving faults.	
	The following faults lead to a change of service even if the opponent is out of position. The server:	12.2.2.2, 12.7.1
12.6.1.1	violates the service order,	12.2
12.6.1.2	does not execute the service properly.	12.4
12.6.2	Faults after the service hit.	
	After the ball has been correctly hit, the service becomes a fault (unless a player is out of position) if the ball:	12.4, 12.7.2
12.6.2.1	touches a player of the serving team or fails to cross the vertical plane of the net completely through the crossing space;	8.4.4, 8.4.5, 10.1.1, D11 (19)
12.6.2.2	goes "out";	8.4, D11 (15)
12.6.2.3	passes over a screen.	12.5, D11 (12)
12.7	SERVING FAULTS AND POSITIONAL FAULTS	
12.7.1	If the server makes a fault at the moment of the service hit (improper execution, wrong rotational order, etc.) and the opponent is out of position, it is the serving fault which is sanctioned.	7.5.1, 7.5.2, 12.6.1
12.7.2	Instead, if the execution of the service has been correct, but the service subsequently becomes faulty (goes out, goes over a screen, etc.), the positional fault has taken place first and is sanctioned.	7.5.3, 12.6.2
13	ATTACK HIT	
13.1	CHARACTERISTICS OF THE ATTACK HIT	12, 14.1.1
13.1.1	All actions which direct the ball towards the opponent, with the exception of service and block, are considered as attack hits.	
13.1.2	During an attack hit, tipping is permitted only if the ball is cleanly hit, and not caught or thrown.	9.2.2
13.1.3	An attack hit is completed at the moment the ball completely crosses the vertical plane of the net or is touched by an opponent.	
13.2	RESTRICTIONS OF THE ATTACK HIT	
13.2.1	A front-row player may complete an attack hit at any height, provided that the contact with the ball has been made within the player's own playing space (except Rules 13.2.4 and 13.3.6).	7.4.1.1



13.2.2	A back-row player may complete an attack hit at any height from behind the front zone:	1.4.1, 7.4.1.2, 19.3.1.2, D8
13.2.2.1	at his/her take-off, the player's foot (feet) must neither have touched nor crossed over the attack line;	1.3.4
13.2.2.2	after his/her hit, the player may land within the front zone.	1.4.1
13.2.3	A back-row player may also complete an attack hit from the front zone, if at the moment of the contact a part of the ball is lower than the top of the net.	1.4.1, 7.4.1.2, D8
13.2.4	No player is permitted to complete an attack hit on the OPPONENT'S service, when the ball is in the front zone and entirely higher than the top of the net.	1.4.1
12.2		
13.3	FAULTS OF THE ATTACK HIT	
13.3.1	A player hits the ball within the playing space of the opposing team.	13.2.1, D11 (20)
13.3.2	A player hits the ball "out".	8.4, D11 (15)
13.3.3	A back-row player completes an attack hit from the front zone, if at the moment of the hit the ball is entirely higher than the top of the net.	1.4.1, 7.4.1.2, 13.2.3, D11 (21)
13.3.4	A player completes an attack hit on the opponent's service, when the ball is in the front zone and entirely higher than the top of the net.	1.4.1, 13.2.4, D11 (21)
13.3.5	A Libero completes an attack hit if at the moment of the hit the ball is entirely higher than the top of the net.	19.3.1.2, 23.3.2.3d, D11 (21)
13.3.6	A player completes an attack hit from higher than the top of the net when the ball is coming from an overhand finger pass by a Libero in his/ her front zone.	1.4.1, 19.3.1.4, 23.3.2.3e, D11 (21)
14	BLOCK	
14.1	BLOCKING	
14.1.1	Blocking is the action of players close to the net to intercept the ball coming from the opponent by reaching higher than the top of the net, regardless of the height of the ball contact. Only front-row players are permitted to complete a block, but at the moment of the contact with the ball, a part of the body must be higher than the top of the net.	7.4.1.1

14.1.2 Block attempt

A block attempt is the action of blocking without touching the ball.

PART 2 - SECTION 1: GAME

14.1.3	Completed block	
	A block is completed whenever the ball is touched by a blocker.	D7
14.1.4	Collective block	
	A collective block is executed by two or three players close to each other and is completed when one of them touches the ball.	
14.2	BLOCK CONTACT	
	Consecutive (quick and continuous) contacts with the ball may occur by one or more blockers, provided that the contacts are made during one action.	9.1.1, 9.2.3
14.3	BLOCKING WITHIN THE OPPONENT'S SPACE	D11 (20)
	In blocking, the player may place his/her hands and arms beyond the net, provided that this action does not interfere with the opponent's play. Thus, it is not permitted to touch the ball beyond the net before an opponent has executed an attack hit.	13.1.1
14.4	BLOCK AND TEAM HITS	
14.4.1	A block contact is not counted as a team hit. Consequently, after a block contact, a team is entitled to three hits to return the ball.	9.1, 14.4.2
14.4.2	The first hit after the block may be executed by any player, including the one who has touched the ball during the block.	14.4.1
14.5	BLOCKING THE SERVICE	12, D11 (12)
	To block an opponent's service is forbidden.	
14.6	BLOCKING FAULTS	D11 (20)
14.6.1	The blocker touches the ball in the OPPONENT'S space before the opponent's attack hit.	14.3
14.6.2	A back-row player or a Libero completes a block or participates in a completed block.	14.1, 14.5, 19.3.1.3
14.6.3	Blocking the opponent's service.	14.5, D11 (12)
14.6.4	The ball is sent "out" off the block.	8.4
14.6.5	Blocking the ball in the opponent's space from outside the antenna.	
14.6.6	A Libero attempts an individual or collective block.	14.1.1, 19.3.1.3

CHAPTER 5 INTERRUPTIONS, DELAYS AND INTERVALS

		See Rules
15	INTERRUPTIONS	
	An interruption is the time between one completed rally and the $1^{\rm st}$ referee's whistle for the next service.	6.1.3, 8.1, 8.2, 15.4, 15.5, 24.2.6
	The only regular game interruptions are TIME-OUTS and SUBSTITUTIONS.	
15.1	NUMBER OF REGULAR GAME INTERRUPTIONS	
	Each team may request a maximum of two time-outs and six substitutions per set.	6.2, 15.4, 15.5
15.2	SEQUENCE OF REGULAR GAME INTERRUPTIONS	
15.2.1	Request for one or two time-outs, and one request for substitution by either team may follow one another, within the same interruption.	15.4, 15.5
15.2.2	However, a team is not authorized to make consecutive requests for substitution during the same interruption. Two or more players may be substituted at the same time within the same request.	15.5, 15.6.1
15.2.3	There must be a completed rally between two separate substitution requests by the same team. (Exception: a forced substitution due to injury or expulsion/disqualification (15.5.2, 15.7, 15.8)).	6.1.3, 15.5
15.2.4	It is not permitted to request any regular game interruption after having had a request rejected and sanctioned by a delay warning during the same interruption (i.e. before the end of next completed rally).	16.1.2
15.3	REQUEST FOR REGULAR GAME INTERRUPTIONS	
15.3.1	Regular game interruptions may be requested by the coach, or in the absence of the coach, by the assistant coach or by the game captain, and only by them.	5.1.2.3, 5.2.3.3, 5.3.2, 15
15.3.2	Substitution before the start of a set is permitted, and should be recorded as a regular substitution in that set.	7.3.4

TIME-OUTS

1541 Time-out requests must be made by showing the corresponding hand 6.1.3, 8.2, signal, when the ball is out of play and before the whistle for service. 12.3, D11 (4) All requested time-outs last for 30 seconds.

> For FIVB, World and Official Competitions the length of the Time-outs could be adjusted if the FIVB approves such request based on the request from the organizer.

For FIVB, World and Official Competitions it is obligatory to use the buzzer and then the hand signal to request time-out.

1542 During all time-outs, the players in play must go to the free zone near D1a their bench.

- A substitution is the act by which a player, other than the Libero or his/ 15.5.1 19.3.2.1. her replacement player, after being recorded by the scorer, enters the D11 (5) game to occupy the position of another player, who must leave the court at that moment.
- 15.5.2 When the substitution is enforced through injury to a player in play this may be accompanied by the coach (or game captain) showing the corresponding hand signal.

LIMITATION OF SUBSTITUTIONS

- 15.6.1 A player of the starting line-up may leave the game, but only once in a set, and re-enter, but only once in a set, and only to his/her previous position in the line-up.
- 1562 A substitute player may enter the game in place of a player of the 7.3.1 starting line-up, but only once per set, and he/she can only be substituted by the same starting player.

EXCEPTIONAL SUBSTITUTION

A player (except the Libero) who cannot continue playing due to injury/ illness, or expulsion/disqualification should be substituted legally. If this is not possible, the team is entitled to make an EXCEPTIONAL substitution, beyond the limits of Rule 15.6.

An exceptional substitution means that any player who is not on the court at the time of the injury/illness/expulsion/disgualification, except the Libero, second Libero or their regular replacement player, may be substituted into the game for the injured/ill/expelled/disqualified player. The injured/ill/expelled player substituted via exceptional substitution is not allowed to re-enter the match

5.1.2.3, 5.2.3.3, 6.1.3, 8.2, 12.3, D11 (5)

7.3.1

15.6, 19.4.3, 21.3.2, 21.3.3, D11 (5)



An exceptional substitution cannot be counted in any case as a regular substitution, but should be recorded on the score sheet as part of the total of substitutions in the set and the match.

15.8 SUBSTITUTION FOR EXPULSION OR DISQUALIFICATION

An EXPELLED or DISQUALIFIED player must be substituted immediately
through a legal substitution. If this is not possible, the team has the
right to do an exceptional substitution. If this is not possible, the team
is declared INCOMPLETE.6.4.3, 7.3.1,
15.6, 15.7,
21.3.2,
21.3.3, D11 (5)

15.9 ILLEGAL SUBSTITUTION

- 15.9.1 A substitution is illegal, if it exceeds the limitations indicated in Rule 15.6 (except the case of Rule 15.7), or an unregistered player is involved.
- 15.9.2 When a team has made an illegal substitution and the play has been resumed the following procedure shall apply, in sequence: 8.1, 15.6
- 15.9.2.1 the team is penalized with a point and service to the opponent, 6.1.3
- 15.9.2.2 the substitution must be rectified,
- 15.9.2.3 the points scored by the team at fault since the fault was committed are cancelled; the opponent's points remain valid.

15.10 SUBSTITUTION PROCEDURE

- 15.10.1 Substitution must be carried out within the substitution zone. 1.4.3, D1b
- 15.10.2 A substitution shall only last the time needed for recording the substitution on the score sheet, and allowing entry and exit of the players. 15.10, 24.2.6, 25.2.2.3
- 15.10.3.1 The actual request for substitution starts at the moment of the entrance of the substitute player(s) into the substitution zone, ready to play, during an interruption. The coach does not need to make a substitution hand signal except if the substitution is for injury or before the start of the set.
- 15.10.3.2 If the player is not ready in the moment of the request, the substitution is not granted and the team is sanctioned for a delay.
- 15.10.3.3 The request for substitution is acknowledged and announced by the scorer or 2nd referee, by use of the buzzer or whistle respectively. The 2nd referee authorises the substitution.

For FIVB, World and Official Competitions, numbered paddles are used to facilitate the substitution (except when electronic devices are used to transmit the data to the scorer). PART 2 - SECTION 1: GAME

15.10.4	If a team intends to make simultaneously more than one substitution, all substitute players must enter the substitution zone at the same time to be considered in the same request. In this case, substitutions must be made in succession, one pair of players after another. If one is illegal, the legal one(s) is/are granted and the illegal is rejected and subject to a delay sanction.	1.4.3, 15.2.2
15.11	IMPROPER REQUESTS	
15.11.1	It is improper to request any regular game interruption:	15
15.11.1.1	during a rally or at the moment of or after the whistle to serve,	12.3
15.11.1.2	by a non-authorized team member,	5.1.2.3, 5.2.3.3
15.11.1.3	for a second substitution by the same team during the same interruption (i.e. before the end of the next completed rally), except in the case of injury/illness/expulsion/disqualification of a player in play,	15.2.2, 15.2.3, 15.8, 16.1, 25.2.2.6
15.11.1.4	after having exhausted the authorized number of time-outs and substitutions.	15.1
15.11.2	The first improper request by a team in the match that does not affect or delay the game shall be rejected, but it must be recorded on the score sheet without any other consequences.	16.1, 25.2.2.6
15.11.3	Any further improper request in the match by the same team constitutes a delay.	16.1.4, D11 (25)
16	GAME DELAYS	
16.1	TYPES OF DELAYS	
	An improper action of a team that defers resumption of the game is a delay and includes, among others:	
16.1.1	delaying regular game interruptions;	15.10.2
16.1.2	prolonging interruptions, after having been instructed to resume the game;	15
16.1.3	requesting an illegal substitution;	15.9
16.1.4	repeating an improper request;	15.11.3
16.1.5	delaying the game by a team member.	
16.2	DELAY SANCTIONS	D9
16.2.1	"Delay warning" and "delay penalty" are team sanctions.	
16.2.1.1	Delay sanctions remain in force for the entire match.	6.3
16.2.1.2	All delay sanctions are recorded on the score sheet.	25.2.2.6



16.2.2	The first delay in the match by a team member is sanctioned with a "DELAY WARNING".	4.1.1, D11 (25)
16.2.3	The second and subsequent delays of any type by any member of the same team in the same match constitute a fault and are sanctioned with a "DELAY PENALTY": a point and service to the opponent.	6.1.3, D11 (25)
16.2.4	Delay sanctions imposed before or between sets are applied in the following set.	18.1
17	EXCEPTIONAL GAME INTERRUPTIONS	
17.1	INJURY/ ILLNESS	8.1
17.1.1	Should a serious accident occur while the ball is in play, the referee must stop the game immediately and permit medical assistance to enter the court.	
	The rally is then replayed.	6.1.3
17.1.2	If an injured/ill player cannot be substituted legally or exceptionally, the player is given a 3-minute recovery time, but not more than once for the same player in the match.	15.6, 15.7, 24.2.8
	If the player does not recover, his/her team is declared incomplete.	6.4.3, 7.3.1
17.2	EXTERNAL INTERFERENCE	
	If there is any external interference during the game, the play has to be stopped and the rally is replayed.	6.1.3, D11 (23)
17.3		6.1.3, D11 (23)
17.3 17.3.1	stopped and the rally is replayed.	6.1.3, D11 (23) 23.2.3
	stopped and the rally is replayed. PROLONGED INTERRUPTIONS If unforeseen circumstances interrupt the match, the 1 st referee, the organizer and the Control Committee, if there is one, shall decide the	
17.3.1 17.3.2	stopped and the rally is replayed. PROLONGED INTERRUPTIONS If unforeseen circumstances interrupt the match, the 1 st referee, the organizer and the Control Committee, if there is one, shall decide the measures to be taken to re-establish normal conditions. Should one or several interruptions occur, not exceeding 4 hours in	23.2.3

PART 2 - SECTION 1: GAME

17.3.3 Should one or several interruptions occur, exceeding 4 hours in total, the whole match shall be replayed.

18 INTERVALS AND CHANGE OF COURTS

18.1 INTERVALS

An interval is the time between sets. All intervals last three minutes. 4.2.4

During this period of time, the change of courts and line-up registrations7.3.2, 18.2,of the teams on the score sheet are made.25.2.1.2

The interval between the second and the third set can be extended up to 10 minutes by the competent body at the request of the organizer.

18.2	CHANGE OF COURTS	D11 (3)
18.2.1	After each set, the teams change courts, with the exception of the deciding set.	7.1
18.2.2	In the deciding set, once the leading team reaches 8 points, the teams change courts without delay and the player positions remain the same.	6.3.2, 7.4.1, 25.2.2.5

If the change is not made once the leading team reaches 8 points, it will take place as soon as the error is noticed. The score at the time that the change is made remains the same.





CHAPTER 6 THE LIBERO PLAYER

		See Rules
19	THE LIBERO PLAYER	
19.1	DESIGNATION OF THE LIBERO	5
19.1.1	Each team has the right to designate from the list of players on the score sheet up to two specialist defensive players: Liberos.	4.1.1
	In FIVB, World and Official competitions for Seniors, if a team has more than 12 players recorded in the score sheet, TWO Liberos are mandatory in the team list.	
19.1.2	All Liberos must be recorded on the score sheet in the special lines reserved for this.	5.2.2, 25.2.1.1, 28.2.1.1
19.1.3	The Libero on court is the Acting Libero. If there is another Libero, he/ she is the second Libero for the team.	
	Only one Libero may be on court at any time.	
19.2	EQUIPMENT	4.3
	The Libero player(s) must wear a uniform (or jacket/bib for the re- designated Libero) which has a different dominant colour from any colour of the rest of the team. The uniform must clearly contrast with the rest of the team. Both Liberos can be in uniforms different from each other and from the rest of the team.	
	The Libero uniforms must be numbered like the rest of the team.	
	For FIVB, World and Official competitions, the re-designated Libero should, if possible, wear the same style and colour of jersey as the original Libero, but should keep his/her own number.	
19.3	ACTIONS INVOLVING THE LIBERO	
19.3.1	The playing actions:	
19.3.1.1	The Libero is allowed to replace any player in a back row position.	7.4.1.2
19.3.1.2	He/she is restricted to perform as a back row player and is not allowed to complete an attack hit from anywhere (including playing court and free zone) if at the moment of the contact the ball is entirely higher than the top of the net.	13.2.2, 13.2.3, 13.3.5
19.3.1.3	He/she may not serve, block or attempt to block.	12.4.1, 14.6.2, 14.6.6, D11 (12)

PART 2 - SECTION 1: GAME

19.3.1.4	A player may not complete an attack hit when the ball is entirely higher than the top of the net, if the ball is coming from an overhand finger pass by a Libero in his/her front zone. The ball may be freely attacked if the Libero makes the same action from outside his/her front zone.	1.4.1, 13.3.6, 23.3.2.3d, e, D1b
19.3.2	Libero Replacements	
19.3.2.1	Libero Replacements are not counted as substitutions.	6.1.3, 15.5
	They are unlimited but there must be a completed rally between two Libero replacements (unless a penalty causes the team to rotate and the Libero to move to position four, or the Acting Libero becomes unable to play, making the rally incomplete.)	
19.3.2.2	The regular replacement player may replace and be replaced by either Libero. The Acting Libero can only be replaced by the regular replacement player for that position or by the second Libero.	
19.3.2.3	At the start of each set, the Libero cannot enter the court until the 2 nd referee has checked the line-up and authorised a Libero replacement with a starting player.	7.3.2, 12.1
19.3.2.4	Other Libero replacements must only take place while the ball is out of play and before the whistle for service.	8.2, 12.3
19.3.2.5	A Libero replacement made after the whistle for service but before the service hit should not be rejected; however, at the end of the rally, the game captain must be informed that this is not a permitted procedure, and that repetition will be subject to delay sanctions.	12.3, 12.4, D9
19.3.2.6	Subsequent late Libero replacements shall result in the play being interrupted immediately, and the imposition of a delay sanction. The team to serve next will be determined by the level of the delay sanction.	16.2, D9
19.3.2.7	The Libero and the replacing player may only enter or leave the court through the Libero Replacement Zone.	1.4.4, D1b
19.3.2.8	Libero replacements must be recorded in the Libero Control Sheet (if one is used) or on the electronic score sheet.	28.2.2.1, 28.2.2.2
19.3.2.9	An illegal Libero replacement can involve (amongst others)	
	- no completed rally between Libero replacements,	6.1.3
	 the Libero being replaced by a player other than the second Libero or the regular replacement player. 	15.9
	An illegal Libero replacement should be considered in the same way as an illegal substitution:	15.9
	i.e. should the illegal Libero replacement be noticed before the start of the next rally, then this is corrected by the referees, and the team is sanctioned for delay;	D9



should the illegal Libero replacement be noticed after the service hit, the consequences are the same as for an illegal substitution.


19.4	RE-DESIGNATION OF A NEW LIBERO	
19.4.1	The Libero becomes unable to play if injured, ill, expelled or disqualified.	21.3.2, 21.3.3, D9
	The Libero can be declared unable to play for any reason by the coach or, in the absence of a coach, by the game captain.	5.1.2.1, 5.1.2.3, 5.2.1
19.4.2	Team with one Libero	
19.4.2.1	When only one Libero is available for a team according to Rule 19.4.1, or the team has only one registered, and this Libero becomes or is declared unable to play, the coach (or game captain if no coach is present) may re-designate as Libero for the remainder of the match any other player (replacement player excepted) not on the court at the moment of the re-designation.	5.1.2.3, 19.4, 19.4.1
19.4.2.2	If the Acting Libero becomes unable to play, he/she may be replaced by the regular replacement player or immediately and directly to court by a re-designated Libero. However, a Libero who is the subject of a re-designation may not play for the remainder of the match.	
	If the Libero is not on court when declared unable to play, he/she may also be the subject of a re-designation. The Libero declared unable to play may not play for the remainder of the match.	
19.4.2.3	The coach, or game captain if no coach is present, contacts the second referee informing him/her about the re-designation.	5.1.2.1, 5.1.2.3, 5.2.1
19.4.2.4	Should a re-designated Libero become or be declared unable to play, further re-designations are permitted.	19.4.1
19.4.2.5	If the coach requests the team captain to be re-designated as the new Libero, this will be permitted.	5.1.2, 19.4.1
19.4.2.6	In the case of a re-designated Libero, the number of the player re- designated as Libero must be recorded on the score sheet remarks section and on the Libero control sheet (or electronic score sheet if one is used.)	25.2.2.7, 28.2.2.1
19.4.3	Team with two Liberos	
19.4.3.1	Where a team has registered on the score sheet two Liberos, but one becomes unable to play the team has the right to play with only one Libero.	4.1.1, 19.1.1
	No re-designation will be allowed, however, unless the remaining Libero is unable to continue playing for the match.	19.4

PART 2 - SECTION 1: GAME

19.5 SUMMARY

If the Libero is expelled or disqualified, he/she may be replaced immediately by the team's second Libero. Should the team have only one Libero, then it has the right to make a re-designation.

19.4, 21.3.2, 21.3.3





CHAPTER 7 PARTICIPANTS' CONDUCT

		See Rules
20	REQUIREMENTS OF CONDUCT	
20.1	SPORTSMANLIKE CONDUCT	
20.1.1	Participants must know the "Official Volleyball Rules" and abide by them.	
20.1.2	Participants must accept referees' decisions with sportsmanlike conduct, without disputing them.	
	In case of doubt, clarification may be requested only through the game captain.	5.1.2.1
20.1.3	Participants must refrain from actions or attitudes aimed at influencing the decisions of the referees or covering up faults committed by their team.	
20.2	FAIR PLAY	
20.2.1	Participants must behave respectfully and courteously in the spirit of FAIR PLAY, not only towards the referees, but also towards other officials, the opponent, team-mates and spectators.	
20.2.2	Communication between team members during the match is permitted.	5.2.3.4
21	MISCONDUCT AND ITS SANCTIONS	
21.1		
	Minor misconduct offences are not subject to sanctions. It is the 1 st referee's duty to prevent the teams from approaching the sanctioning level.	5.1.2, 21.3
	This is done in two stages:	D9, D11 (6a)
	Stage 1: by issuing a verbal warning through the game captain;	
	Stage 2: by use of a YELLOW CARD to the team member(s) concerned. This formal warning is not in itself a sanction but a symbol that the team member (and by extension the team) has reached the sanctioning level for the match. It is recorded in the score sheet but has no immediate consequences.	

PART 2 - SECTION 1: GAME

21.2 MISCONDUCT LEADING TO SANCTIONS

Incorrect conduct by a team member towards officials, opponents, 4.1.1 team-mates or spectators is classified in three categories according to the seriousness of the offence.

- 21.2.1 Rude conduct: action contrary to good manners or moral principles.
- 21.2.2 Offensive conduct: defamatory or insulting words or gestures or any action expressing contempt.
- 21.2.3 Aggression: actual physical attack or aggressive or threatening behaviour.

21.3 SANCTION SCALE

D9

D11 (7)

D11 (8)

- According to the judgment of the 1st referee and depending on the seriousness of the offence, the sanctions to be applied and recorded on the score sheet are: **Penalty, Expulsion or Disqualification**.
- 21.3.1
 Penalty
 D11 (6b)

 The first rude conduct in the match by any team member is penalized with a point and service to the opponent.
 4.1.1, 21.2.1
- 21.3.2 Expulsion
- 21.3.2.1 A team member who is sanctioned by expulsion must be substituted legally/exceptionally and immediately if on court, shall not participate for the rest of the set, and must go to the team's dressing room until the completion of the ongoing set with no other consequences.
 4.1.1, 5.2.1, 5.3.2, D1a, D1b
 - An expelled coach loses his/her right to intervene in the set and must go to the team's dressing room until the completion of the ongoing set.
- 21.3.2.2 The first offensive conduct by a team member is sanctioned by expulsion with no other consequences. 4.1.1, 21.2.2
- 21.3.2.3 The second rude conduct in the same match by the same team member is sanctioned by expulsion with no other consequences. 4.1.1, 21.2.1

21.3.3 Disqualification

- 21.3.3.1 A team member who is sanctioned by disqualification must be substituted legally/exceptionally and immediately if on court and must go to the team's dressing room for the rest of the match with no other consequences.
- 21.3.3.2 The first physical attack or implied or threatened aggression is sanctioned by disqualification with no other consequences. 21.2.3
- 21.3.3.3 The second offensive conduct in the same match by the same team member is sanctioned by disqualification with no other consequences. 4.1.1, 21.2.2



	[‡] The third rude conduct in the same match by the same team member is sanctioned by disqualification with no other consequences.	4.1.1, 21.2.1
21.4	APPLICATION OF MISCONDUCT SANCTIONS	
21.4.1	All misconduct sanctions are individual sanctions, remain in force for the entire match and are recorded on the score sheet.	21.3, 25.2.2.6
21.4.2	The repetition of misconduct by the same team member in the same match is sanctioned progressively (the team member receives a heavier sanction for each successive offence).	4.1.1, 21.2, 21.3, D9
21.4.3	Expulsion or disqualification due to offensive conduct or aggression does not require a previous sanction.	21.2, 21.3
21.5	MISCONDUCT BEFORE AND BETWEEN SETS	
21.5	MISCONDUCT BEFORE AND BETWEEN SETS Any misconduct occurring before or between sets is sanctioned according to Rule 21.3 and sanctions apply in the following set.	18.1, 21.2, 21.3
21.5	Any misconduct occurring before or between sets is sanctioned	
	Any misconduct occurring before or between sets is sanctioned according to Rule 21.3 and sanctions apply in the following set.	21.3
	Any misconduct occurring before or between sets is sanctioned according to Rule 21.3 and sanctions apply in the following set. SUMMARY OF MISCONDUCT AND CARDS USED Warning: no sanction – Stage 1: verbal warning	21.3 D11 (6a, 6b, 7, 8)
	Any misconduct occurring before or between sets is sanctioned according to Rule 21.3 and sanctions apply in the following set. SUMMARY OF MISCONDUCT AND CARDS USED Warning: no sanction – Stage 1: verbal warning Stage 2: symbol Yellow card	21.3 D11 (6a, 6b, 7, 8) 21.1



PART 2 SECTION 2: THE REFEREES, THEIR RESPONSIBILITIES AND OFFICIAL HAND SIGNALS



CHAPTER 8 **REFEREES**

		See Rules
22	REFEREEING TEAM AND PROCEDURES	
22.1	COMPOSITION	
	The refereeing team for a match is composed of the following officials:	
	– the 1 st referee,	23
	– the 2 nd referee,	24
	– the Challenge referee,	25
	- the reserve referee,	26
	– the scorer,	27, 28
	– four (two) line judges.	29
	Their location is shown in Diagram 10.	
	For FIVB, World and Official Competitions a Challenge referee (if VCS is in use), a Reserve referee and an Assistant scorer are compulsory.	25, 26, 28
22.2	PROCEDURES	
22.2.1	Only the $1^{\mbox{\scriptsize st}}$ and $2^{\mbox{\scriptsize nd}}$ referees may blow a whistle during the match:	
22.2.1.1	the $1^{\mbox{\scriptsize st}}$ referee gives the signal for the service that begins the rally;	6.1.3, 12.3, D11 (1)
22.2.1.2	the 1^{st} or 2^{nd} referee signals the end of the rally, provided that they are sure that a fault has been committed and they have identified its nature.	
22.2.2	They may blow the whistle when the ball is out of play to indicate that they authorize or reject a team request.	5.1.2, 8.2
22.2.3	Immediately after the referee's whistle to signal the completion of the rally, they have to indicate with the official hand signals:	22.2.1.2, 30.1
22.2.3.1	if the fault is whistled by the $1^{\mbox{\scriptsize st}}$ referee, he/she will indicate in order:	
	a) the team to serve,	12.2.2, D11 (2)
	b) the nature of the fault,	
	c) the player(s) at fault (if necessary).	

PART 2 - SECTION 2: THE REFEREES, THEIR RESPONSIBILITIES AND OFFICIAL HAND SIGNALS

	If the fault is whistled by the 2 nd referee, he/she will indicate:	
22.2.3.2		
	a) the nature of the fault,	
	b) the player at fault (if necessary),	
	c) the team to serve following the hand signal of the $1^{\mbox{\scriptsize st}}$ referee.	12.2.2
	In this case, the 1 st referee does not show either the nature of the fault or the player at fault, but only the team to serve.	D11 (2)
22.2.3.3	In the case of an attack hit fault or blocking fault by back row or Libero players, both referees indicate according to 22.2.3.1 and 22.2.3.2 above.	12.2.2, 13.3.3, 13.3.5, 19.3.1.2, 23.3.2.3d, e, D11 (21)
22.2.3.4	In the case of a double fault both referees indicate in order:	
	a) the nature of the fault,	17.3, D11 (23)
	b) the players at fault (if necessary),	
	The team to serve next is then indicated by the 1st referee.	12.2.2, D11 (2)
22	1 st REFEREE	
23		
23.1		
		D1a, D1b, D10
	LOCATION The 1 st referee carries out his/her functions standing on a referee's stand located at one end of the net on the opposite side to the scorer.	D1a, D1b, D10
23.1	LOCATION The 1 st referee carries out his/her functions standing on a referee's stand located at one end of the net on the opposite side to the scorer. His/her view must be approximately 50 cm above the net.	D1a, D1b, D10 4.1.1, 6.3
23.1 23.2	LOCATION The 1st referee carries out his/her functions standing on a referee's stand located at one end of the net on the opposite side to the scorer. His/her view must be approximately 50 cm above the net. AUTHORITY The 1st referee directs the match from the start until the end. He/ she has authority over all members of the refereeing team and the	
23.1 23.2	LOCATION The 1st referee carries out his/her functions standing on a referee's stand located at one end of the net on the opposite side to the scorer. His/her view must be approximately 50 cm above the net. AUTHORITY The 1st referee directs the match from the start until the end. He/ she has authority over all members of the refereeing team and the members of the teams. During the match his/her decisions are final. He/she is authorized to overrule the decisions of other members of the refereeing team, if it is	
23.1 23.2	LOCATION The 1st referee carries out his/her functions standing on a referee's stand located at one end of the net on the opposite side to the scorer. His/her view must be approximately 50 cm above the net. AUTHORITY The 1st referee directs the match from the start until the end. He/ she has authority over all members of the refereeing team and the members of the teams. During the match his/her decisions are final. He/she is authorized to overrule the decisions of other members of the refereeing team, if it is noticed that they are mistaken. He/she may even replace a member of the refereeing team who is not	
23.1 23.2 23.2.1	LOCATION The 1 st referee carries out his/her functions standing on a referee's stand located at one end of the net on the opposite side to the scorer. His/her view must be approximately 50 cm above the net. AUTHORITY The 1 st referee directs the match from the start until the end. He/ she has authority over all members of the refereeing team and the members of the teams. During the match his/her decisions are final. He/she is authorized to overrule the decisions of other members of the refereeing team, if it is noticed that they are mistaken. He/she may even replace a member of the refereeing team who is not performing his/her functions properly.	4.1.1, 6.3



However, at the request of the game captain, the 1st referee will give
an explanation on the application or interpretation of the rules upon
which he/she has based the decision.5.1.2.1If the game captain does not agree with this explanation and chooses
to protest against such decision, he/she must immediately reserve the
right to file and record this protest at the conclusion of the match. The
1st referee must authorize this right of the game captain.5.1.2.1

23.2.5 The 1st referee is responsible for determining before and during the match whether the playing area equipment and the conditions meet playing requirements.
 Chapter 1, 23.3.1.1

23.3 RESPONSIBILITIES

23.3.1 Prior to the match, the 1st referee:

23.3.1.1	inspects the conditions of the playing area, the balls and other equipment;	Chapter 1, 23.2.5
23.3.1.2	performs the toss with the team captains;	7.1
23.3.1.3	controls the teams' warming-up.	7.2
23.3.2	During the match, he/she is authorized:	
23.3.2.1	to issue warnings to the teams;	21.1
23.3.2.2	to sanction misconduct and delays;	16.2, 21.2, D9, D11 (6a, 6b, 7, 8, 25)
23.3.2.3	to decide upon:	
	a) the faults of the server and of the positions of the serving team, including the screen;	7.5, 12.4, 12.5, 12.7.1, D4, D6, D11 (12, 13, 22)
	b) the faults in playing the ball;	9.3, D11 (16, 17, 18)
	c) the faults above the net, and the faulty contact of the player with the net, primarily (but not exclusively) on the attacker's side;	11.3.1,11.4.1, 11.4.4, D11 (20)
	d) the attack hit faults of the Libero and back-row players;	13.3.3, 13.3.5, 24.3.2.4, D8, D11 (21)
	e) the completed attack hits made by a player on a ball above net height coming from an overhand pass with fingers by the Libero in his/ her front zone;	1.4.1, 13.3.6, 24.3.2.4, D11 (21)
	f) the ball crossing completely the lower space under the net;	8.4.5, 24.3.2.7, D5a, D11 (22)

PART 2 - SECTION 2: THE REFEREES, THEIR RESPONSIBILITIES AND OFFICIAL HAND SIGNALS

	g) the completed block by back row players or the attempted block by the Libero.	14.6.2, 14.6.6, D11 (12)
	h) the ball that crosses the net totally or partly outside of the crossing space to the opponent's court or contacts the antenna on his/her side of the playing court.	D11 (15)
	i) the served ball, the 2^{nd} and the 3^{rd} hit passing over or outside the antenna on his/ her side of the court	D11 (15)
23.3.3	At the end of the match, he/she checks the score sheet and signs it.	24.3.3, 25.2.3.3
24	2 nd REFEREE	
24.1	LOCATION	
	The 2 nd referee performs his/her functions standing outside the playing court near the post, on the opposite side of and facing the 1 st referee.	D1a, D1b, D10
24.2	AUTHORITY	
24.2.1	The 2^{nd} referee is the assistant of the 1^{st} referee, but has also his/her own range of jurisdiction.	24.3
	Should the $1^{\mbox{\scriptsize st}}$ referee become unable to continue his/her work, the $2^{\mbox{\scriptsize nd}}$ referee may replace him/her.	
24.2.2	He/she may, without whistling, also signal faults outside his/her range of jurisdiction, but may not insist on them to the 1 st referee.	24.3
24.2.3	He/she controls the work of the scorer(s).	25.2, 28.2
24.2.4	He/she supervises the team members on the team bench and reports their misconduct to the $1^{\rm st}$ referee.	4.2.1
24.2.5	He/she controls the players in the warm-up areas.	4.2.3
24.2.6	He/she authorizes the regular game interruptions, controls their duration and rejects improper requests.	15, 15.11, 25.2.2.3
24.2.7	He/she controls the number of time-outs and substitutions used by each team and reports the 2^{nd} time-out and 5^{th} and 6^{th} substitutions to the 1^{st} referee and the coach concerned.	15.1, 25.2.2.3
24.2.8	In the case of an injury of a player, he/she authorizes an exceptional substitution or grants a 3-minute recovery time.	15.7, 17.1.2
24.2.9	He/she checks the floor condition, mainly in the front zone. He/she also checks, during the match, that the balls still fulfil the regulations.	1.2.1, 3
24.2.10	For FIVB, World and Official Competitions, the duty recorded under 24.2.5 is carried out by the Reserve Referee.	26.2.6



24.3	RESPONSIBILITIES	
24.3.1	At the start of each set, at the change of courts in the deciding set and whenever necessary, the 2^{nd} referee checks that the actual positions of the players on the court correspond to those on the line-up sheets.	5.2.3.1, 7.3.2, 7.3.5, 18.2.2
24.3.2	During the match, he/she decides, whistles and signals:	
24.3.2.1	penetration into the opponent's court, and the space under the net;	1.3.3, 11.2, D5a, D11 (22)
24.3.2.2	positional faults of the receiving team;	7.5, D4, D11 (13)
24.3.2.3	the faulty contact of the player with the net primarily (but not exclusively) on the blocker's side and with the antenna on his/her side of the court;	11.3.1
24.3.2.4	the completed block by back row players or the attempted block by the Libero; or the attack hit fault by back row players or by the Libero;	13.3.3, 14.6.2, 14.6.6, 23.3.2.3d, e, g, D8, D11 (12, 21)
24.3.2.5	the contact of the ball with an outside object;	8.4.2, 8.4.3, D11 (15)
24.3.2.6	the contact of the ball with the floor when the $1^{\mbox{\tiny St}}$ referee is not in position to see the contact;	8.3
24.3.2.7	the ball that crosses the net plane totally or partly outside of the crossing space to the opponent's court or contacts the antenna on his/ her side of the court.	8.4.3, 8.4.4, D5a, D11 (15)
24.3.2.8	the served ball, the 2^{nd} and the 3^{rd} hit passing over or outside the antenna on his/ her side of the court.	D11 (15)
24.3.3	At the end of the match, he/she checks and signs the score sheet.	23.3.3, 25.2.3.3
25	CHALLENGE REFEREE	
	For FIVB, World and Official Competitions if the Video Challenge system is in use a Challenge referee is compulsory.	
25.1	LOCATION	
	The Challenge referee carries out his/her functions in the challenge booth locating in a separate position determined by the FIVB Technical Delegate.	

25.2 RESPONSIBILITIES

25.2.1 He/she supervises the challenge process and ensure, that it proceeds according to the challenge regulation in force.

PART 2 - SECTION 2: THE REFEREES, THEIR RESPONSIBILITIES AND OFFICIAL HAND SIGNALS

- 25.2.2 The Challenge referee shall wear an official referee uniform while performing his/her functions.
- 25.2.3 After the challenge process he/she advises the 1st referee of the nature of the fault.
- 25.2.4 At the end of the match, he/she signs the score sheet.

26 RESERVE REFEREE

For FIVB, World and Official Competitions a Reserve referee is compulsory.

26.1 LOCATION

The Reserve referee carries out his/her functions locating in a separate position determined by the FIVB court layout.

26.2 RESPONSIBILITIES

The Reserve referee is obliged to:

- 26.2.1 wear an official referee uniform while performing his/her functions;
- 26.2.2 replace the 2nd referee in case of absence or in case that he/she is unable to continue his/her work or in case that the 2nd referee became the 1st referee;
- 26.2.3 control the substitution paddles (if they are in use), before the match and between the sets;
- 26.2.4 check the operation of the bench tablets before and between the sets, if there is a problem;

26.2.5	assist the 2 nd referee in keeping the free zone clear;	1.1
26.2.6	assist the 2 nd referee in instructing the expelled/disqualified team- member to leave to the team's dressing room;	21.3.2.1, 21.3.3.1
26.2.7	control the substitute players in the warm-up area and on the bench;	1.4.5, 24.2.5, 24.2.10
26.2.8	bring to the 2 nd referee four match balls, immediately after the presentation of the starting players and give the 2 nd referee a match ball after he/she has finished checking the players' standing position;	24.3.1
26.2.9	assist the 1 st referee with guiding the work of the moppers.	23.2.2



27 SCORER

27.1 LOCATION

The scorer performs his/her functions seated at the scorer's table on the opposite side of the court from and facing the 1st referee.

27.2 RESPONSIBILITIES

He/she fills in the score sheet according to the rules, co-operating with the 2^{nd} referee.

He/she uses a buzzer or other sound device to notify irregularities or give signals to the referees on the basis of his/her responsibilities.

27.2.1 Prior to the match and set, the scorer:

27.2.1	Prior to the match and set, the scorer:	
27.2.1.1	registers the data of the match and teams, including the names and numbers of the Liberos, according to the procedures in force, and obtains the signatures of the captains and the coaches;	4.1, 5.1.1, 5.2.2, 7.3.2, 19.1.2, 19.4.2.6
27.2.1.2	records the starting line-up of each team from the line-up sheet (or checks the data submitted electronically.)	5.2.3.1, 7.3.2
	If he/she fails to receive the line-up sheets on time, he/she immediately notifies this fact to the 2^{nd} referee.	5.2.3.1
27.2.2	During the match, the scorer:	
27.2.2.1	records the points scored;	6.1
27.2.2.2	controls the serving order of each team and indicates any error to the referees immediately after the service hit;	12.2
27.2.2.3	is empowered to acknowledge and announce requests for player substitutions by use of the buzzer, controlling their number, and records the substitutions and time-outs, informing the 2 nd referee;	15.1, 15.4.1, 15.10.3.3, 24.2.6, 24.2.7
27.2.2.4	notifies the referees of a request for regular game interruption that is out of order;	15.11
27.2.2.5	announces to the referees the ends of the sets, and the scoring of the 8^{th} point in the deciding set;	6.2, 15.4.1, 18.2.2
27.2.2.6	records misconduct warnings, sanctions and improper requests;	15.11.3, 16.2, 21.3
27.2.2.7	records all other events as instructed by the 2 nd referee, i.e. exceptional substitutions, recovery time, prolonged interruptions, external interference, re-designation, etc.;	15.7, 17.1.2, 17.2, 17.3, 19.4
27.2.2.8	controls the interval between sets.	18.1

27.2.3 At the end of the match, the scorer:

PART 2 - SECTION 2: THE REFEREES, THEIR RESPONSIBILITIES AND OFFICIAL HAND SIGNALS

27.2.3.1	records the final result;	6.3
27.2.3.2	in the case of protest, with the previous authorization of the 1 st referee, writes or permits the team/game captain to write on the score sheet a statement on the incident being protested;	5.1.2.1, 5.1.3.2, 23.2.4
27.2.3.3	signs the score sheet him/herself, before obtaining the signatures of the team captains and then the referees.	5.1.3.1, 23.3.3, 24.3.3
28	ASSISTANT SCORER	
28.1	LOCATION	22.1, D1a, D1b,
	The assistant scorer performs his/her functions seated beside the scorer at the scorer's table.	D10
	For FIVB, World and Official Competitions an assistant scorer is compulsory.	
28.2	RESPONSIBILITIES	19.3
	He/she records the replacements involving the Libero.	
	He/she assists with the administrative duties of the scorer's work.	
	Should the scorer become unable to continue his/her work, the assistant scorer substitutes for the scorer.	
28.2.1	Prior to the match and set, the assistant scorer:	
28.2.1.1	prepares the Libero control sheet;	
28.2.1.2	prepares the reserve score sheet.	
28.2.2	During the match, the assistant scorer:	
28.2.2.1	records the details of the Libero replacements/re-designations;	19.3.1.1, 19.4
28.2.2.2	notifies the referees of any fault of the Libero replacement, by using the buzzer;	19.3.2
28.2.2.3	operates the manual scoreboard on the scorer's table;	
28.2.2.4	checks that the scoreboards agree;	27.2.2.1
28.2.2.5	if necessary, updates the reserve score sheet and gives it to the scorer.	27.2.1.1
28.2.3	At the end of the match, the assistant scorer:	
28.2.3.1	signs the Libero control sheet and submits it for checking;	



28.2.3.2 signs the score sheet.

For FIVB, World and Official Competitions which use an e-score sheet, the Assistant Scorer acts with the Scorer to announce the substitutions, to direct the 2^{nd} Referee to the team requesting an interruption, and identify the Libero replacements.

29	LINE JUDGES	
29.1	LOCATION	
	If only two line judges are used, they stand at the corners of the court closest to the right hand of each referee, diagonally at 1 to 2 m from the corner.	D1a, D1b, D10
	Each one of them controls both the end line and side line on his/her side.	
	For FIVB, World and Official Competitions if four line judges are used, they stand in the free zone at 1 to 3 m from each corner of the court, on the imaginary extension of the line that they control.	D10
29.2	RESPONSIBILITIES	
29.2.1	The line judges perform their functions by using flags (40 x 40 cm), to signal:	D12
29.2.1.1	the ball "in" and "out" whenever the ball lands near their line(s);	8.3, 8.4, D12 (1, 2)
29.2.1.2	the touches of "out" balls by the team receiving the ball;	8.4, D12 (3)
29.2.1.3	the ball touching the antenna, the served ball, the 2^{nd} and the 3^{rd} hit of the team crossing the net outside the crossing space, etc.;	8.4.3, 8.4.4, 10.1.1, D5a, D12 (4)
29.2.1.4	any player (except the server) stepping outside of his/her court at the moment of the service hit;	7.4, 12.4.3, D12 (4)
29.2.1.5	the foot faults of the server;	12.4.3
29.2.1.6	any contact with the top 80 cm of the antenna on their side of the court by any player during his/her action of playing the ball or interfering with the play;	11.3.1, 11.4.4, D3, D12 (4)
29.2.1.7	the ball crossing the net outside the crossing space into the opponent's court or touching the antenna on his/her side of the court.	10.1.1, D5a, D12 (4)
29.2.2	At the 1 st referee's request, a line judge must repeat his/her signal.	

PART 2 - SECTION 2: THE REFEREES, THEIR RESPONSIBILITIES AND OFFICIAL HAND SIGNALS

30 OFFICIAL SIGNALS

30.1 REFEREES' HAND SIGNALS

The referees must indicate with the official hand signal the reason for their whistle (the nature of the fault whistled or the purpose of the interruption authorized). The signal has to be maintained for a moment and, if it is indicated with one hand, the hand corresponds to the side of the team which has made the fault or the request.

30.2 LINE JUDGES' FLAG SIGNALS

D12

D11

The line judges must indicate with the official flag signal the nature of the fault called, and maintain the signal for a moment.





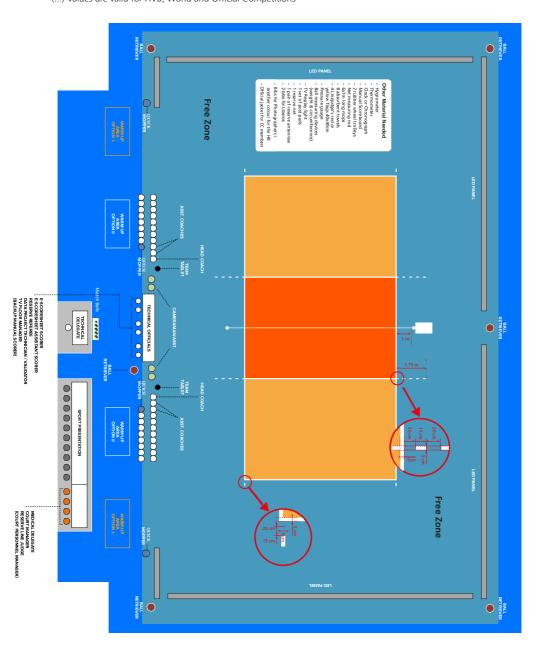


PART 2 SECTION 3: DIAGRAMS



DIAGRAM 1a: COMPETITION/CONTROL AREA

Relevant Rules: 1, 1.4.5, 4.2.1, 4.2.3.1, 15.4.2, 21.3.2.1, 21.3.3.1, 27.1, 28.1 (...) Values are valid for FIVB, World and Official Competitions



PART 2 - SECTION 3: DIAGRAMS

DIAGRAM 1b: THE PLAYING AREA

Relevant Rules: 1, 1.4, 1.4.2, 1.4.3, 1.4.4, 1.4.5, 4.2.1, 4.2.3.1, 15.10.1, 19.3.1.4, 19.3.2.7, 23.1, 24.1, 27.1, 28.1

(...) Values are valid for FIVB, World and Official Competitions

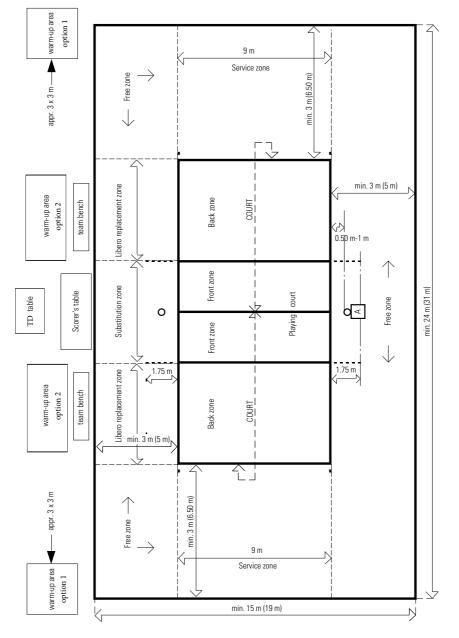




DIAGRAM 2: THE PLAYING COURT

Relevant Rules: 1.1, 1.3, 1.3.3, 1.3.4, 1.4.1

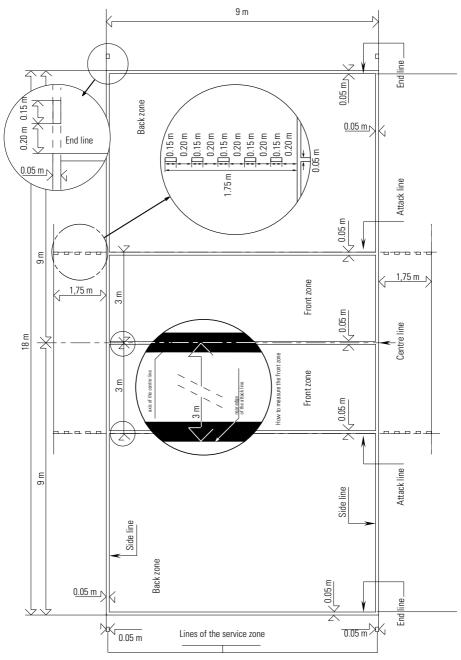


DIAGRAM 3: DESIGN OF THE NET

Relevant Rules: 2, 2.2, 2.3, 2.4, 2.5.1, 11.3.1, 11.3.2, 29.2.1.6

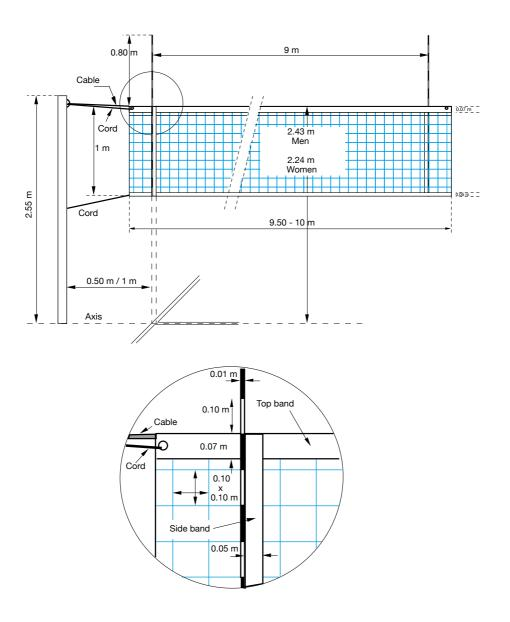


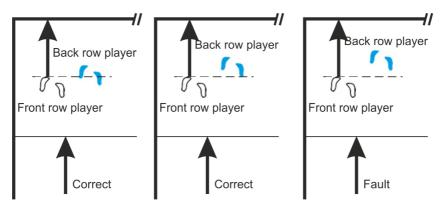


DIAGRAM 4: POSITION OF PLAYERS

Relevant Rules: 7.4, 7.4.3, 7.5, 23.3.2.3a, 24.3.2.2

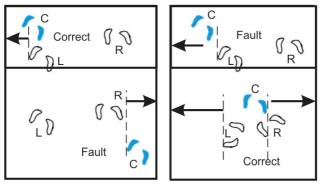
Example A:

Determination of the positions between a front-row player and the corresponding back-row player



Example B:

Determination of the positions between players of the same row

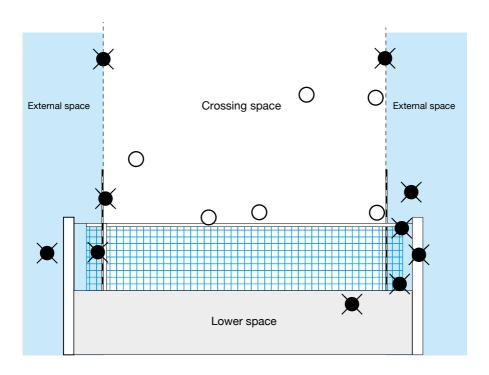


C (C) = Centre player R (D) = Right player L (G) = Left player

PART 2 - SECTION 3: DIAGRAMS

DIAGRAM 5a: BALL CROSSING THE VERTICAL PLANE OF THE NET TO THE OPPONENT COURT

Relevant Rules: 2.4, 8.4.3, 8.4.4, 8.4.5, 10.1.1, 10.1.2.3, 10.1.3, 24.3.2.7, 29.2.1.3, 29.2.1.7



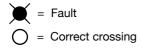




DIAGRAM 5b: BALL CROSSING THE VERTICAL PLANE OF THE NET TO THE OPPONENT FREE ZONE

Relevant Rules: 10.1.2, 10.1.2.2, 24.3.2.7

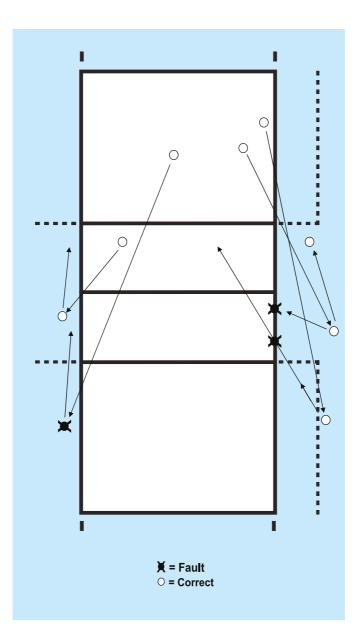


DIAGRAM 6: COLLECTIVE SCREEN

Relevant Rules: 12.5, 12.5.2, 23.3.2.3a

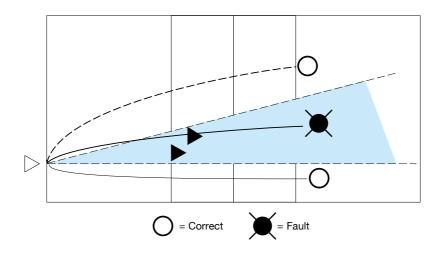
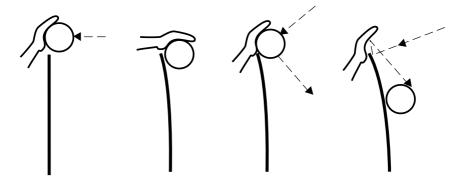


DIAGRAM 7: COMPLETED BLOCK

Relevant Rule: 14.1.3



Ball above the net

Ball lower than the top of the net

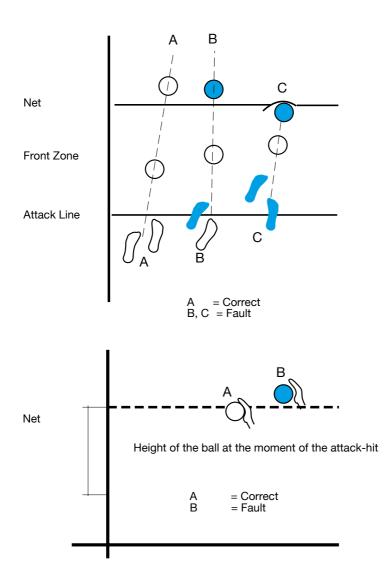
Ball touches the net

Ball bounces off the net



DIAGRAM 8: BACK ROW PLAYER'S ATTACK

Relevant Rules: 13.2.2, 13.2.3, 23.3.2.3d, 24.3.2.4



PART 2 - SECTION 3: DIAGRAMS

DIAGRAM 9: WARNINGS AND SANCTIONS SCALES AND THEIR CONSEQUENCES

Relevant Rules: 16.2, 21.3, 21.4.2

9a: MISCONDUCT WARNINGS AND SANCTIONS

CATEGORIES	OCCURRENCE	OFFENDER	SANCTION	CARDS	CONSEQUENCE
MINOR	Stage 1	Any member	Not considered	None	Prevention only
MISCONDUCT	Stage 2		as sanction	Yellow	
	repetition any time		Penalty	as below	as below
RUDE CONDUCT	First	Any member	Penalty	Red	A point and service to the opponent
	Second	Same member	Expulsion	Red + Yellow jointly	Team member must go to the team's dressing room for the remainder of the set
	Third	Same member	Disqualification	Red + Yellow separately	Team member must go to the team's dressing room for the remainder of the match
OFFENSIVE CONDUCT	First	Any member	Expulsion	Red + Yellow jointly	Team member must go to the team's dressing roon for the remainder of the set
	Second	Same member	Disqualification	Red + Yellow separately	Team member must go to the team's dressing room for the remainder of the match
AGGRESSION	First	Any member	Disqualification	Red + Yellow separately	Team member must go to the team's dressing room for the remainder of the match

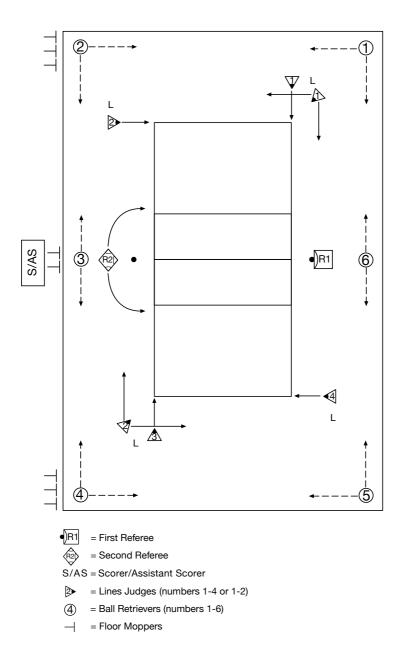
9b: DELAY WARNING SYMBOLS AND SANCTIONS

CATEGORIES	OCCURRENCE	OFFENDER	DETERRENT or SANCTION	CARDS	CONSEQUENCE
DELAY	First	Any member of the team	Delay Warning	Hand signal No. 25 with Yellow card	Prevention – no penalty
	Second and subsequent	Any member of the team	Delay Penalty	Hand signal No. 25 with Red card	A point and service to the opponent



DIAGRAM 10: LOCATION OF REFEREEING TEAM AND THEIR ASSISTANTS

Relevant Rules: 3.3, 23.1, 24.1, 27.1, 28.1, 29.1



PART 2 - SECTION 3: DIAGRAMS

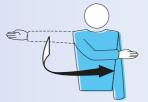
DIAGRAM 11: REFEREES' OFFICIAL HAND SIGNALS

Legend:

1 AUTHORISATION TO SERVE

Relevant Rules: 12.3, 22.2.1.1

Move the hand to indicate direction of service



2 TEAM TO SERVE

B

Relevant Rules: 22.2.3.1, 22.2.3.2, 22.2.3.4

Extend the arm to the side of team that will serve



B CHANGE OF COURTS

Relevant Rule: 18.2

Raise the forearms front and back and twist them around the body



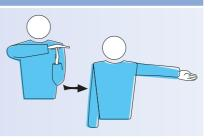


4 TIME-OUT

Ø

Relevant Rule: 15.4.1

Place the palm of one hand over the fingers of the other, held vertically (forming a T) and then indicate the requesting team







5 SUBSTITUTION

Relevant Rules: 15.5.1, 15.5.2, 15.8

Circular motion of the forearms around each other



FS

6a MISCONDUCT WARNING

Relevant Rules: 21.1, 21.6, 23.3.2.2

Show a yellow card for warning



6b MISCONDUCT PENALTY

Ø

Relevant Rules: 21.3.1, 21.6, 23.3.2.2

Show a red card for penalty



7 EXPULSION

Ø

6

Relevant Rules: 21.3.2, 21.6, 23.3.2.2 Show both cards jointly for expulsion



8 DISQUALIFICATION

Relevant Rules: 21.3.3, 21.6, 23.3.2.2

Show red and yellow cards separately for disqualification



9 END OF SET (OR MATCH)

Relevant Rules: 6.2, 6.3

Cross the forearms in front of the chest, hands open



FS

B

10 BALL NOT TOSSED OR RELEASED AT THE SERVICE HIT

Relevant Rule: 12.4.1

Lift the extended arm, the palm of the hand facing upwards



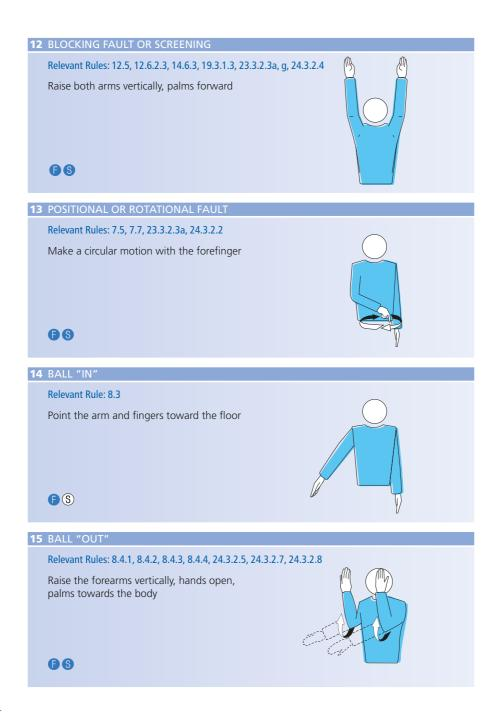
11 DELAY IN SERVICE

Relevant Rule: 12.4.4

Raise eight fingers, spread open











17 DOUBLE CONTACT

B

Relevant Rules: 9.3.4, 23.3.2.3b

Raise two fingers, spread open



18 FOUR HITS

Ø

FS

Ø

Relevant Rules: 9.3.1, 23.3.2.3b

Raise four fingers, spread open



19 NET TOUCHED BY PLAYER – SERVED BALL TOUCHES THE NET BETWEEN THE ANTENNAE AND DOES NOT PASS THE VERTICAL PLANE OF THE NET

Relevant Rules: 11.4.4, 12.6.2.1

Indicate the relevant side of the net with the corresponding hand





20 REACHING BEYOND THE NET

Relevant Rules: 11.4.1, 13.3.1, 14.3, 14.6.1, 23.3.2.3c

Place a hand above the net, palm facing downwards



21 ATTACK HIT FAULT

Relevant Rules:

Ø

- by a back-row player, by a libero or on the opponent's service:
 13.3.3, 13.3.4, 13.3.5, 23.3.2.3d, e, 24.3.2.4
- on an overhand finger pass by the libero in his/her front zone or its extension: $13.3.6\,$

Make a downward motion with the forearm, hand open



FS

22 PENETRATION INTO THE OPPONENT COURT BALL CROSSING THE LOWER SPACE OR THE SERVER TOUCHES THE COURT (END LINE) OR THE PLAYER STEPS OUTSIDE HIS/HER COURT AT THE MOMENT OF THE SERVICE HIT

Relevant Rules: 8.4.5, 11.2.2, 12.4.3, 23.3.2.3a, f, 24.3.2.1

Point to the center line or to the relevant line



Ø

23 DOUBLE FAULT AND REPLAY

Relevant Rules: 6.1.2.2, 17.2, 22.2.3.4

Raise both thumbs vertically



24 BALL TOUCHED

Ø

Ø

Relevant Rules: 23.3.2.3b, 24.2.2

Brush with the palm of one hand the fingers of the other, held vertically



25 DELAY WARNING/DELAY PENALTY

Relevant Rules: 15.11.3, 16.2.2, 16.2.3, 23.3.2.2

Cover the wrist with a yellow card (warning) and with a red card (penalty)

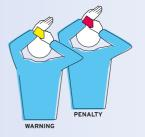
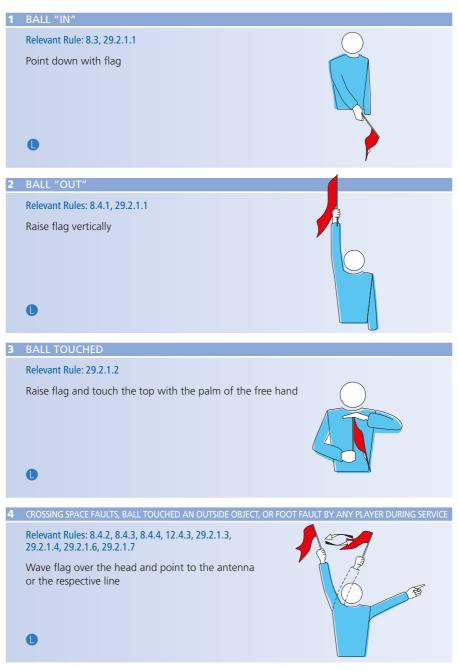






DIAGRAM 12: LINE JUDGES' OFFICIAL FLAG SIGNALS




5 JUDGEMENT IMPOSSIBLE

0

Raise and cross both arms and hands in front of the chest





PART 3 DEFINITIONS



PART 3: DEFINITIONS

COMPETITION/ CONTROL AREA

The Competition/ Control Area is a corridor around the playing court and free zone, which includes all spaces up to the outer barriers or delimitation fence. See diagram/fig 1a.

ZONES

These are sections within the playing area (i.e. playing court and free zone) as defined for a specific purpose (or with special restrictions) within the rule text. These include: Front Zone, Service Zone, Substitution Zone, Free Zone, Back Zone, and Libero Replacement Zone.

AREAS

These are sections of the floor OUTSIDE the free zone, identified by the rules as having a specific function. These include: warm-up area.

LOWER SPACE

This is the space defined at its upper part by the bottom of the net and the cord joining it to the posts, at the sides by the posts, and the bottom by the playing surface.

CROSSING SPACE

The crossing space is defined by:

- The horizontal band at the top of the net
- The antennae and their extension
- The ceiling

The ball must cross to the opponent's COURT through the crossing space.

EXTERNAL SPACE

The external space is in the vertical plane of the net outside of the crossing and lower spaces.

SUBSTITUTION ZONE

This is the part of the free zone through which substitutions are carried out.

UNLESS BY AGREEMENT OF FIVB

This statement recognizes that while there are regulations on the standards and specification of equipment and facilities, there are occasions when special arrangements can be made by FIVB in order to promote the game of Volleyball or to test new conditions.

FIVB STANDARDS

The technical specifications or limits as defined by FIVB to the manufacturers of equipment.

FAULT

- a) A playing action contrary to the rules.
- b) A rule violation other than a playing action.

DRIBBLING

Dribbling means bouncing the ball (usually as a preparation to tossing and serving). Other preparatory actions could include (amongst others) moving the ball from hand to hand.



BALL RETRIEVERS AND QUICK MOPPERS

These are personnel whose job it is to maintain the flow of the game by rolling the ball to the server between rallies.

Quick moppers: are personnel whose job it is to keep the floor clean and dry if necessary, after each rally using small towels.

RALLY POINT

This is the system of scoring a point whenever a rally is won.

INTERVAL

The time between sets. The change of courts in the 5th (deciding) set is not to be regarded as an interval.

RE-DESIGNATION

This is the act by which a Libero, who cannot continue or is declared by the team "unable to play", has his/her role taken by any other player (except the regular replacement player) not on the court at the moment of the re-designation.

REPLACEMENT

This is the act by which a regular player leaves the court and either Libero (if more than one) takes his/her place. This can even include Libero for Libero exchanges. The regular player can then replace either Libero. There must be a completed rally between replacements involving any Libero.

INTERFERING

Any action which will create an advantage against the opponent team or any action which prevents an opponent from playing the ball.

O-2bis

An FIVB official form which registers players and team officials. It should be presented during the Preliminary Inquiry.

OUTSIDE OBJECT

An object or a person which while outside the playing court or close to the limit of the free playing space provides an obstruction to the flight of the ball. For example: overhead lights, the referee's chair, TV equipment, scorer's table, and net posts. Outside objects do not include the antennae since they are considered as the part of the net.

SUBSTITUTION

This is the act by which one regular player leaves the court and another regular player takes his/her place.

FIRST HIT OF THE TEAM

There are four cases, when the playing action is considered first hit of the team:

- service reception

- receiving an attack of the opponent team
- playing the ball rebounding from own block
- playing the ball rebounding from opponent's block

PROTOCOL

The series of events before the start of the match, including the toss, the warming-up session, presentation of the teams and referees described in the Specific Competition Handbook.

INDEX

Α

Actions involving the Libero 4	12
Additional Equipment 1	6
Antennae 1	5
Application of misconduct sanctions 4	18
Assistant Coach 2	21
Assistant Scorer 5	57
– Location 5	57
– Responsibilities 5	57
Attack hit	33
Authorization of the service 3	32

В

Ball at the net	29
Ball crossing the net	29
Ball "in"	, 76, 80
Ball in play	27
Ball in the net	
Ball "out" 27	, 76, 80
Ball out of play	27
Ball retrieval system	
Ball touching the net	
Balls	
Block	. 34, 69
Block contact	35
Blocking	. 34, 76
Block and team hits	35
Blocking faults	35
Blocking the service	
Blocking within the opponent's space	

С

Captain	19
Challenge Referee	54
– Location	54
– Responsibilities	54
Change of courts	41, 73
Change of equipment	19
Characteristics of the attack hit	33
Characteristics of the hit	28
Coach	20
Contact with the net	31

D

Default and incomplete team 23	3
Delay sanctions	9
Designation of the Libero 42	2
Dimensions 12	2

Ε

—	
Equipment	18, 42
Exceptional game interruption	40
Exceptional substitution	37
Execution of the service	32
External interference	40

F

Fair play	46
Faults in playing the ball	29
Faults made during the service	33
Faults of the attack hit	34
First Referee	51
– Authority	51
– Location	51
– Responsibilities	52
First service in a set	31
Forbidden objects	19

G

Game	delays		39
Game	interruptions	36,	40

Н

Height of	the net	1	4	ļ
-----------	---------	---	---	---

I

Illegal substitution	38
Improper request	39
Injury/ Illness	40
Interruptions	36
Intervals	41
Intervals and change of courts	41

L

Lighting	14
Limitation of substitutions	
Line judges	58, 80-81
Line judges' flag signals	59, 80-81
– Location	58
– Responsibilities	58
Lines on the court	13
Location of the team	

Μ

Minor misconduct	46
Misconduct and its sanctions	46
Misconduct before and between sets	48
Misconduct leading to sanctions	47

FIV3.

Ν

Net and posts	14
Number of regular game interruptions	36

0

Official signals	. 59,	73-79,	80-81
Official warm-up session			23

Ρ

Penetration under the net	30
Player at the net	30
Player's faults at the net	31
Playing area	. 12, 63
Playing surface	12
Playing the ball	28
Positions	25
Positional fault	25
Posts	15
Prolonged interruptions	40

R

Reaching beyond the net 30, 78
Refereeing team 50, 72
- Composition 50
– Procedures 50
– Responsibilities 52, 54, 55, 56, 57, 58
Referees' hand signals 58, 73-79
Request for regular game interruptions 36
Requirements of conduct 46
Reserve Referee
– Location 55
– Responsibilities 55
Restrictions of the attack hit
Rotation
Rotational fault 26, 76

S

Sanction cards 48, 71, 7	4, 75
Sanction scales 4	7, 71
Scorer	56
- Location	56
– Responsibilities	56
Screening	2, 76
Second Referee	53
– Authority	
- Location	53
– Responsibilities	54
Service	31
Service order	32
Sequence of regular game interruptions	36
Serving faults and positional faults	33

Side bands 15	
Sportsmanlike conduct 46	
Standards 16	
States of play 27	
Structure 15	
Structure of play 23	
Substitution	
Substitution for expulsion or disqualification. 38	
Substitution procedure 38	

т

-	
Teams	17
Team composition	17
Team leaders	19
Team hits	. 28, 35
Team starting line-up	24
Temperature	14
The Libero Player	42
The toss	23
Time-out	37
To score a point	22
To score a point, win a set and the mat	.ch 22
To win a set	22
To win the match	
Types of delays	39

U

Uniformity of	balls	16
---------------	-------	----

Z

Zones and a	areas	13	3
-------------	-------	----	---



